

40-INCH PROFESSIONAL LCD DISPLAY MONITOR

GM-H40L1G

High performance and reliability. Flexible inputs. Slim design and mountable flush with the wall.

High performance, strong dependability and flexible installation make the GM-H40L1G perfect for professional applications

Creating Systems with Ease

Wide range of inputs and control connectors

Slim design with side-vent cooling for flush mounting

Easily replaceable bezel for applying custom colours

No screen burn-in

Self-diagnostic indicator lights. Anti-theft security lock

Eco sensor available for self-adjusting brightness level

Enhanced Features

High-speed input switching

Digital zoom function

Picture-in-picture and picture-by-picture displays



No longer used only for display purposes, flat panel screens now must be versatile enough to integrate with a wide range of equipment and to be mountable in a variety of positions and locations. Security, longevity and high contrast levels for clear viewing in bright surroungings are also key factors when selecting the right model. JVC's new LCD monitor GM-H40L1G meets all these requirements, having been designed specifically to answer the sometimes extreme demands of today's professional integrators and installers.

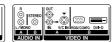


Creating Systems with Ease

Wide Range of Inputs and Control Connectors

Whether you are an installer or system integrator, the main concern when selecting a monitor is versatile connectivity. And this is where the GM-H40L1G excels, as it is equipped with an impressive array of standard inputs and external controls.





Standard Inputs and Optional Input IF-C Cards

The GM-H40L1G is compatible with a large number of signal formats. Analogue: Composite,Y/C and RGB. Digital: DVI-D, RGB, SDI, HD SDI and HDMI™

STANDARD INPUTS							
Signal type	Video Inputs	Input type					
DVI-D	x 1	DVI-D					
Analogue RGB	x 1	D-sub 15p					
Composite; YC	x 1	BNC; 4p					
Component	x 1	D-sub 15p					

OFTICINAL INFOT CARDS (2 SIGIS GVGIIGBIE)									
Model ref	Slots reqd	Signal type	Video inputs						
IF-CF21HDG	21HDG 1 HD SDI & SDI		x 2						
IF-CF21SDG	1	SDI	x 2						
IF-CF01PNG	1	x 1							
IF-CF01CMG	1	RGB / Component	x 1						
IF-CF01RBG	2	RGB / Component Active loop-through	x 1						
IF-CF01HMG	01HMG 1 HDMI (available 2006)								

OPTIONIAL INIDIUS CARDS (O -I---

External Controls

Туре	Connector	Control
RS-232C	D-Sub 9-pin	via PC
RS-485	RJ 45	via PC
MAKE	RJ 45	Direct
TRIGGER	RJ 45	Direct
IR OUT	RJ 45	via set-top box

The GM-H40L1G offers a variety of external control terminals, such as the widely-used RS-232C and RS-485. Where longer cable lengths are required a MAKE / TRIGGER function is available, as is also RJ45 for LAN control.

Design Structure for Professional Use

Slim Design and Flexible Mounting Possibilities

The GM-H40L1G features a totally **flat rear panel** without any air vents and so the monitor requires no air gap at its rear. This means that installation can be flush against the wall or ceiling. Its design is also slim and symmetrical. Heat management is by a thermostatically controlled, variable-speed fan that operates silently, meaning that the GM-H40L1G monitor can be just as readily mounted horizontally or vertically. The above features combine to enable two units to be installed back to back.

Custom Colours Easy to Adopt by Way of Bezel and Rear Panel being Easily Replaced*

The bezel and rear panel are easy to replace, so that the external colour of the monitor can be customised to match corporate colours or to blend in with surroundings. Similarly, when the monitor is in a location with direct public access, its outward appearance can then be quickly brought back to new by simply replacing the bezel, if it has become scratched or dented.

Cabinet replacement should only be carried out by a trained professional.

VESA FDMI™ Standard Compliant Fixture Points

The rear panel incorporates VESA FDMI™ Standard fixture points to ensure that installation will always be quick and simple. (dimensions: 400 mm x 200 mm)





40-INCH PROFESSIONAL LCD DISPLAY MONITOR

GM-H40L1G

Outstanding Reliability

Long-lasting LCD

Unlike plasma monitors, LCD uses backlighting technology to eliminate screen burnin. And thanks to the automatic sleep function, the unit will turn off automatically when no signal is detected from connected equipment after a specified time. This helps to reduce unnecessary use of the backlight, increasing screen life and saving overall energy consumption.

Eco Sensor

Eco sensor automatically detects ambient light levels and adjusts brightness to reduce excessive luminance, helping to provide more comfortable viewing while extending the life of the LCD panel's backlight.

Control Lock

Control buttons are prominently located at the top of the panel to prevent unintentional operation, and these can be locked to deter unwanted operation when the unit is used in public venues at such as storefronts and exhibits.

Self-diagnostic LED Indicator

A self-diagnostic LED indicator, which will light up or flash in the event of a malfunction, is located next to the Eco sensor. What's more, the indication can be detected via external control terminals allowing for recognition from a remote location.



Security Lock for Theft Prevention

The GM-H40L1G is fully equipped with security features to lessen the chance of theft. An original ID can be set via the supplied remote control to lock and disable operation. There is also a **security lock key** on the panel mount* that secures the monitor onto the mount.

Array of Enhanced Features

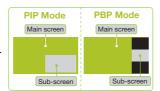
High-speed Input Switching

This feature enables instantaneous switching (less than one second) of two selected inputs and is particularly useful for applications, such as security, which call for high speed input switching.

Pro Version Picture-in-Picture and Picture-by-Picture

The dual image display functions, PIP Pro and PBP Pro, are available via the menu of the GM-H40L1G. PIP (Picture-in-Picture) enables the display of a sub-screen - with selectable

size and position - within the main screen. PBP (Picture-by-Picture) will display the main screen and the sub-screen together, side-by-side, separated by a user selectable line separating the two screens. It is possible for both functions to be displayed in the widescreen 16:9 ratio and selecting the appropriate input terminal allows you to choose between the main screen and sub-screen.



🔋 Digital Zoom Function

The digital zoom function will allow simple creation of a multi-screen system without having to spend extra on costly splitter products.



Power-on Delay

Once activated, JVC's special Power-on Delay function reduces the load on the studio's main power supply when multiple units are powered up simultaneously.

Hour Meters

Dual hour meters are available. The main meter displays aggregate operating hours while the sub-hour meter displays daily usage time.

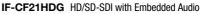
Optional IF-C Cards and Applications

Two slots for optional IF units or cards are available, which are located next to the input terminals. There are 6 units*/cards available: 1) RGB & component activethrough unit; 2) RGB & component unit; 3) HD/SD-SDI unit; 4) SD-SDI unit; 5) composite unit; and 6) HDMI™ unit*.

IF-CF01RBG RGB/Component Active-Through

- Optional IF-C unit for active-through input of analogue RGB and
- analogue component signals Superb image display of up to UXGA in native resolution
- · Compatible with 15K analogue RGB signal

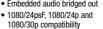






- SDI signal chain connection capability via bridge out
- · Embedded audio bridged out 1080/24nsF 1080/24n and





IF-CF21SDG SD-SDI with Embedded Audio



- · SDI signal chain connection capability via bridge out
- Embedded audio bridged out



IF-CF01PNG Composite



- Compatible with NTSC, PAL SECAM, PAL-M, PAL-N, PAL60, and NTSC4.43
- Capable of handling external sync signals



IF-CF01HMG HDMI™ (available in 2006)

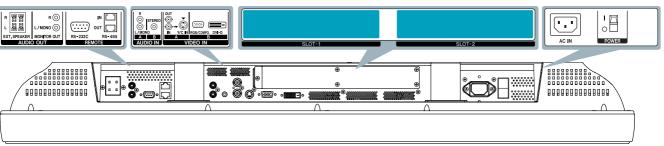
IF-CF01CMG RGB/Component



- analogue RGB and analogue component signals
- Superb image display of up to UXGA in native resolution
- · Compatible with 15K analogue RGB signal



Rear Terminals

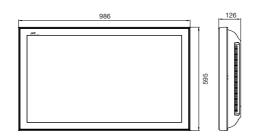


Specifications

Model		GM-H40L1G					
Bezel colour		Dark Gray					
LCD panel type		Widescreen 40" V diagonal, active matrix TFT display monitor					
Aspect ratio		16:9					
Screen size (W x H)		885 mm x 498 mm					
Number of pixels		Horizontal 1366 x vertical 768					
Display colours		16.77 million (RGB each of 256 levels)					
Viewing angle		Vertical: 170° / Horizontal: 170°					
Brightness		400 cd/m ² with auto-sensing level adjustment					
Weight		27.2 kg					
Dimensions (W x H x D)		986 mm x 595 mm x 126 mm					
Power requirement		220-240 V AC, 50/60Hz					
Power consumption		1.5 A					
Audio output	Built-in	3.4 W total (impedance at 8 Ω)					
	External	6 Ω to 8 Ω 4.4 W total (impedance at 6 Ω)					

Dimensions

Unit: mm



Model		GM-H40L1G					
Built-in speakers		Two 4 x 7cm oval, 8 Ω impedance					
Operating environment	Temperature range	0° to +40°C					
conditions*	Humidity range	20% to 80%, non condensation					
Input/output terminals, I	built-in						
VIDEO IN A	Input	BNC x1, 1 V (p-p) 75 Ω					
		Y/C x 1, Y: 1 V (p-p) 75 Ω ; C: 0.286 V (p-p) 75 Ω (NTSC, burst)					
	Output	BNC x1, 1 V (p-p) 75 Ω					
VIDEO IN B	RGB/	D-sub 3-row 15-pin x1					
	COMPONENT	Video signal: 0.7 V (p-p) 75 Ω					
		Horizontal sync (HD)/Component sync (Cs)					
		HD: 0.3 V (p-p) — 5 V (p-p) 1k Ω (positive-negative)					
		Cs: 0.3 V (p-p) — 5 V (p-p) 1k Ω (positive-negative)					
		Vertical sync (VD)					
		VD: 1V (p-p) — 5V (p-p) 470 Ω (positive-negative)					
	DVI	x1					
AUDIO IN A	Audio input	Pin-jack x2 (L/R), 500 mV (RMS) high impedance					
AUDIO IN B	Audio input	Stereo mini jack x1 (L/R), 500 mV (RMS) high impedance					
REMOTE	RS-232C input	D-sub 9-pin x1 (for RS-232C control)					
	RS-485 input	RJ-45 pin x1 (for RS-485, MAKE, TRIGGER controls)					
	RS-485 output	RJ-45 pin x1 (for RS-485, IR OUT controls)					
AUDIO OUT	Monitor output	Pin-jack x2 (L/R), 600 Ω output impedance					
	External speaker	Speaker output x2 (L/R), 6 Ω — 8 Ω impedance					

*Criteria may vary

■Applicable Signal Format

						Monitor		Optional Card				
MODEL							40L1G	IF-CF01RBG	IF-CF01CMG	IF-CF21HDG	IF-CF21SDG	IF-CF01PNG
DIGITAL / ANALOGUE INPUT						ANALOGUE	DIGITAL	ANALOGUE	ANALOGUE	DIGITAL	DIGITAL	ANALOGUE
■ RGB-SIGNAL FORMAT												
FORMAT PIXEL fv (Hz) fh (kHz) fCLK (MHz)			•				•					
VGA	640x400@56Hz	(Industry STD)	56.416	24.823	21.050	YES	_	YES	YES	_	_	_
	640x480@60Hz		59.940	31.469	25.175	YES	YES	YES	YES	_	_	_
	640x400@70H		70.100	31.475	25.180	YES	_	YES	YES	_	_	_
	640x480@72Hz		72.809	37.861	31.500	YES	_	YES	YES	_	_	_
	640x480@75Hz		75.000	37.500	31.500	YES*	_	YES*	YES*			
140.00	640x480@85Hz		85.008	43.269	36.000	YES*	_	YES*	YES*	_	_	_
WVGA SVGA	852X480@		60.317	37.879	40.000	YES* YES		YES* YES	YES* YES	_	_	_
SVGA	800x600@60Hz 800x600@72Hz		60.317 72.188	37.879 48.077	40.000 50.000	YES*	YES	YES*	YES*	_		
	800x600@72Hz		75.000	46.875	49.500	YES*		YES*	YES*			
	800x600@75Hz		85.061	53.674	56.250	YES*	_	YES*	YES*		_	_
XGA	1024x7686		60.004	48.363	65.000	YES	YES	YES	YES			
nun	1024x7686		70.069	56.476	75.000	YES		YES	YES	_	_	
	1024x7686		75.029	60.023	78.750	YES	_	YES	YES	_		
	1024X7686		84.997	68.677	94.500	YES	_	YES	YES	_	_	_
XGA+	1152x8646		75.000	67.500	108.000	YES	_	YES	YES (No Just Sampling)	_	_	_
WXGA	1366x768@	@60Hz	60.004	48.363	86.715	YES	YES	YES	YES	_	_	_
SXGA	1280x1024@60H	Iz (VESA STD)	60.020	63.981	108.000	YES	YES	YES	YES (No Just Sampling)	_	_	_
	1280x1024@75H	Iz (VESA STD)	75.025	79.976	135.000	YES	YES	YES	YES (No Just Sampling)	_	_	_
	1280x1024@85H	Iz (VESA STD)	85.024	91.146	157.500	YES*	_	_	_	_	_	_
UXGA	1600x1200@60H		60.000	75.000	162.000	YES	_	YES	YES (No Just Sampling)	_	_	_
Mac 13	640x4		66.667	35.000	30.240	YES	_	YES	YES	_	_	_
16	832x6		74.550	49.725	57.280	YES	_	YES	YES	_		_
19	1024x7		74.927	60.241	80.000	YES		YES	YES			
21	1152x8		75.062	68.681	100.000	YES	_	YES	YES (No Just Sampling)		_	_
480/60i (RGB15k)	525x8		60/59.94 50.00	15.75/15.734		YES	_	YES	YES	_		_
576/50i (RGB15k)	625x8			15.625		YES		YES	YES			
■ ANALOGU		SITE-SIG	NAL FORI									
FORMAT	TOTAL LINES	PIXEL	fv (Hz)	fh (kHz)	fCLK (MHz)							
NTSC	525	_	59.94	15.734	_	YES	_	_	_	_	_	YES
PAL	625	_	50.00	15.625	_	YES	_	_	_	_	_	YES
SECAM	625	_	50.00	15.625	_	YES	_	_	_	_	_	YES
PAL60	525	_	59.94	15.734	_	YES	_	_	_	_	_	YES
NTSC 4.43	525	_	59.94	15.734	_	YES	_	_	_	_	_	YES
PAL-M	525	_	59.94	15.734	_	YES	_	_	_	_	_	YES
PAL-N	625	_	50.00	15.625	—	YES	_	_	_	_	_	YES
■ COMPONE		I FORM										
FORMAT	ACTIVE LINES	PIXEL	fv (Hz)	fh (kHz)	fCLK (MHz)			1		l .	1	
				· · · ·		VEC	_	VEC	VEC	VEC (F A **)	VEC (F 4 **)	
480/60i (SMPTE 125M) 576/50i (ITU-R BT.601)	483 576	720x483 720x576	60/59.94 50.00	15.75/15.734 15.625	13.5	YES YES		YES YES	YES YES	YES (with E.A.**) YES (with E.A.**)	YES (with E.A.**) YES (with E.A**)	
480/60p (SMPTE 293M)	480	720x483	60/59.94	31.5/31.469	27.00/26.97	YES	_	YES	YES	— (WILL E.A.)	— (WILL E.A)	
576/50p (ITU-R BT 1358)	576	720x576	50.00	31.25	27.00	YES	_	YES	YES	_	_	_
720/60p (SMPTE 296M)	720	1280x720	60/59.94	45/44.955	74.25/74.18	YES	_	YES	YES	YES (with E.A.**)	_	_
720/50p (SMPTE 296M	720	1280x720	50.00	37.5	74.25	YES	_	YES	YES	YES (with E.A.**)	_	_
1035/60i (SMPTE 240M)	1035	1920x1035	60/59.94	33.75/33.716	74.25/74.18	YES	_	YES	YES	YES (with E.A.**)		
1080/60i (SMPTE 274M)	1080	1920x1080	60/59.94	33.75/33.716	74.25/74.18	YES YES		YES	YES	YES (with E.A.**)		
1080/50i (SMPTE 274M) 1080/24psF (SMPTE RP211)	1080	1920x1080 1920x1080	50.00 48.00	28.125 27.00	74.25 74.25	YES		YES	YES	YES (with E.A.**) YES (with E.A.**)	-=	
1080/24psr (SMPTE 274M)	1080	1920x1080	24/23.98	27.00/26.97	74.25/ 74.18					YES (with E.A.**)		
1080/30p (SMPTE 274M)	1080	1920x1080	30/29.97	33.75/33.716	74.25/ 74.18	_	_	_	_	YES (with E.A.**)	_	_
										, , , ,		

^{*} Not preset. Manual adjustment of aspect and position may be required. ** E.A.: Embedded Audio.

Accessories

Desktop Stand TS-CL03SG (optional)



- Rotating base
- Durable yet stylish aluminium diecast frame

Wall Mounting Unit TS-CV20WG (optional)

- VESA FDMITM Standard compliant (Dimensions: 400 mm x 200 mm)
- Slim design
- Fixed type

Remote Control RM-C2005 (supplied)



E. & E.O. Design and specifications subject to change without notice. VESA FDMI Standard stands for Video Electronics Standards Association Flat Display Mounting Interface Standard. VESA, FDMI and the VESA Mounting Compliant logo are trademarks of the Video Electronics Standards Association. HDMI, the HDMI logo and High-Definition Multimedia Interface are trademarks or registered trademarks, or HDMI Licensing LLC. All other brand names and product names are trademarks, registered trademarks, or trade names of their respective holders. Some accessories may not be available in certain areas. All screen images and print samples in this catalogue are simulated. Copyright © 2005 Victor Company of Japan, Limited. All Rights Reserved.



DISTRIBUTED BY