

HD/SD Memory Card Camcorder



# ProHD



**Performance Evolution** 



## Workflow

With Native File Recording, JVC has eliminated one of the main obstacles to achieving a smoother, more streamlined production workflow. Until now, getting footage into a file format that computer-based editing systems could work with was a time consuming process. With Native File Recording, your footage is ready to edit the moment it's shot.



# **Exceptional Performance and Compatibility for Professional Workflows**

Introducing the GY-HM150E, a highly mobile, professional dual memory card camcorder with the flexibility to fit seamlessly into almost any production environment. For both HD and SD assignments, the camcorder natively records Apple's QuickTime™ (MOV) file format for Final Cut Pro™ for a smooth, hassle-free workflow. For compatibility with other NLE systems, the GY-HM150E also supports HD MP4 and SD AVI file recording. Dual memory card slots offer the flexibility of seamless relay recording or simultaneous recording for instant backups and duplicates.



## HD/SD Shooting

In the transition period from SD to HD production, camcorders must be able to meet the requirements of both without compromising image quality or features. The GY-HM150E meets this challenge by providing a true SD shooting mode in standard DV 25 Mbps format, recording to either MOV or AVI file format for direct editing within NLE systems.





## Simultaneous Recording to **Dual SDHC/SDXC Memory Cards**





## Native File Recording

any additional equipment.

Record footage directly in ready-to-edit QuickTime™ MOV files, the native file format of Apple's Final Cut Pro™, or in MP4 format

(XDCAM EX™ workflow-compatible) for direct editing in other major NLE systems, including Avid Media Composer, Adobe Premiere and Grass Valley Edius Pro. Native file recording means no transcoding or file-wrapping is necessary, resulting in more efficient workflows and no loss of image quality.

Dual SDHC/SDXC memory card slots allow for either relay recording for almost unlimited shooting times, or simultaneous recording for backups or duplicates without the need for







**Exceptional Quality** Encoding video at higher bit-rates means just one thing: a higher quality picture.

## 1080p Dynamic Digital Signal Processor (DDSP)

JVC's new Dynamic Digital Signal Processor is the engine that drives the GY-HM150E. This highly efficient MPEG2 encoder processes video signals at up to 35 Mbps for full progressive or interlace 1920 x 1080 HD video.

# Advanced Performance Meets Handheld Portability GY-HM150E

## **Rotary Optical Image**

#### **Stabiliser**

With the increased resolution of HD pictures, even a small amount of camera shake becomes noticeable to the viewer. JVC's Rotary Optical Image Stabiliser (ROIS) corrects for camera shake with no loss of image resolution or quality.

## 10x FUJIFILM HD Lens

The GY-HM150E is equipped with a high definition 10x zoom lens by FUJIFILM, a world leader in HD lens technology. In keeping with the overall design philosophy of the camcorder, the lens is designed to maximise optical performance while minimising size and weight.

### **Iris Dial**

To improve manual iris adjustment when shooting, the iris dial is now located on the side panel. Three 1/4-inch Progressive CCD Design with Diagonal Offset High definition is all about image quality. The combination of newly designed 1/4" progressive

CH-1

AUTO MANUAL

AUDIO

Π

AUTO MANUAL

CH-2 INPUT

ALIDIO INPUT

INPLIT1

INPUT2

CCDs and JVC's Diagonal Offset technology delivers pristine HD pictures with rich, lifelike colour.



## Dual SDHC/SDXC Card Slots with Simultaneous and Relay Recording

The GY-HM150E gives users the flexibility of dual SDHC/SDXC memory card slots for either simultaneous recording to dual memory cards for an instant backup or duplicate copy, or seamless relay recording between two cards for continuous shooting.

# **Extended Compatibility for Production Environments**

## The Next Generation of Direct File Access

#### Dual Format Recording (QuickTime™ for FCP™/XDCAM EX™ Compatible MP4)

Because it uses QuickTime<sup>™</sup> as its native file format, the GY-HM150E is the perfect choice for users of Apple's Final Cut Pro<sup>™</sup> editing system. Both HD and SD MOV files recorded by the camcorder can be dropped directly into Final Cut Pro<sup>™</sup>, keeping them first-generation and eliminating the time-consuming process of file conversion. You'll spend less time preparing the files for editing, and more time letting your creativity get to work.

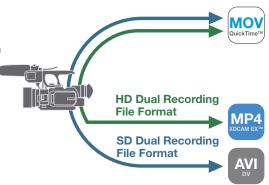
For users of all major NLE systems, including solutions from Adobe, Avid, Grass Valley, Vegas and Apple, the GY-HM150E supports the MP4 file format, which can be brought into your editing system without re-encoding. HDV-compatible M2T files can also be created from these MP4 files using the

ProHD Clip Manager (Version 1.1).

FLUINON ZOOM LENS

f=3.7mm-37mm 1:1.8

Finally, the popular type-2 AVI file format can be recorded in SD for easy import into almost all current and legacy NLE systems.



**Dual SDHC/SDXC Card Slots for Simultaneous or Seamless Relay Recording** Dual SDHC/SDXC card slots make the GY-HM150E a truly versatile camcorder.



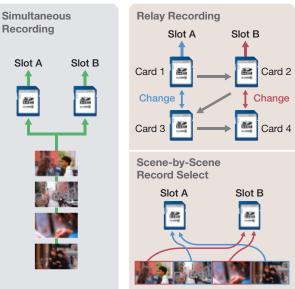
Using standard, inexpensive and widely available Class-6 or Class-10 SDHC/SDXC cards, footage can be recorded either to both cards simultaneously, or from one card to the other in relay. Simultaneous recording means you can easily create backup or duplicate files as you shoot without the need for any external equipment —

either for a client copy or simply for peace of mind. In relay recording mode you can shoot continuously and seamlessly

over multiple cards. When one card is full, the camcorder switches seamlessly and automatically to the other card. And because cards are hot swappable, there is in effect no limit to the continuous shooting time in any mode, even with lower capacity cards.

Hot swappable media also means it is possible to start editing footage from one card while still shooting to the other. The dual card slots also offer the flexibility of scene-by-scene card selection.

Additionally, while the Rec trigger is used to pause and unpause recording on one card, the other card can act as



a continuous backup that overrides the pause function. Also when recording, clips separated with the Rec trigger can be saved as a conjoined clip using Clip Continuous Mode, and the Clip Cutter mode allows you to separate clips by using the User button as a trigger.

SD media offer the best combination of price, availability, capacity, reliability and transfer speed. With no moving parts and no pins or other extrusions, SDHC/SDXC cards are both durable and reliable, and compare favourably with tape on a cost-per-minute basis.

## Advanced MPEG2 High Bit Rate Encoding

## **Professional Quality HD Recording**

#### 1080p Dynamic Digital Signal Processor (DDSP)

At the heart of the GY-HM150E is a custom JVC-developed Dynamic Digital Signal Processor. Processing is performed on the full progressive 1920 x 1080 signal, regardless of the camcorder's



settings, ensuring the highest picture quality in any shooting mode. All major HD resolutions are supported, including 1920 x 1080, 1440 x 1080 and 1280 x 720.

#### 35 Mbps MPEG2 Encoding

The highly efficient MPEG2 codec compresses video signals at up to 35 Mbps — high enough to support full 1920 x 1080 resolution — for simply stunning image quality. The MPEG2 long GOP (Group of Pictures) codec

is a widely used, broadcast-standard compression system and is supported by all popular editing systems and broadcast servers.

35 Mbps		25 Mbps	19 Mbps
1920 x 1080/60i 1920 x 1080/50i 1920 x 1080/30p 1920 x 1080/25p 1920 x 1080/25p 1920 x 1080/26i 1440 x 1080/60i 1440 x 1080/50i	1280 x 720/60p 1280 x 720/50p 1280 x 720/30p 1280 x 720/25p 1280 x 720/24p	1440 x 1080/60i 1440 x 1080/50i	1280 x 720/60p 1280 x 720/50p 1280 x 720/30p 1280 x 720/25p 1280 x 720/24p

#### Standard Definition Recording Capability

Responding to the needs of the industry, the GY-HM150E, in addition to its capability as an HD recorder, offers Standard Definition recordin



an HD recorder, offers Standard Definition recording for maximum flexibility. Recording in SD provides a time-saving alternative to down-conversion of HD material for SD broadcasts, which is still an industry standard in many countries

worldwide. This feature offers a fundamental advantage for professionals with time-sensitive SD workflows.

	HQ mode (35Mbps)	SP mode (25Mbps)	SP mode (19Mbps)	DV mode (25Mbps)
1920 x 1080	60i/50i 30p/25p/24p			
1440 x 1080	60i/50i	60i/50i		
1280 x 720	60p/50p 30p/25p/24p		60p/50p 30p/25p/24p	
720 x 576				50i

\* The GY-HM150E supports all major HD signal formats including 1920 x 1080, 1440 x 1080 and 1280 x 720 as well as SD signal in DV codec.

#### **Uncompressed Audio**

**Recording for Optimal Quality** Two-channel 16-bit/48 kHz uncompressed linear PCM can be recorded via the built-in



stereo ambient microphone and the detachable shotgun microphone, or via a pair of balanced XLR connectors.

#### 10x FUJIFILM HD Lens

The JVC GY-HM150E is equipped with a high definition 10x zoom lens by FUJIFILM, a world leader in HD lens technology. The design minimises the weight and size of the lens, while still providing exceptional HD



optical performance, with low distortion. To reduce lens flare and ghosting, the lens surface has a new Electronic Beam Coating (EBC) that greatly reduces the amount of light reflecting off the lens surface, and increases light transmission.

The focal length of the lens ranges from 3.7–37 mm (39–390 mm at 35 mm film equivalents), offering a good balance of wide angle and zoom. For wider angle shooting, the built-in lens hood can be removed and an optional wide-angle converter fitted.



## Three 1/4-inch Progressive CCD Design with Diagonal Offset

The three progressive CCD design provides rich, accurate colours, while JVC's Diagonal Offset technology increases sampled luminance



information in both horizontal and vertical directions by shifting the red and blue pixels relative to the green. The result is a sharper picture without any corresponding loss in sensitivity. Furthermore, using a global shutter, the design minimises wobbling during quick pans and fixed pattern noise in low light conditions, contributing to a more stable image.

#### **Rotary Optical Image Stabiliser**

With the increased resolution and sharpness of HD pictures, even a small amount of camera shake becomes noticeable to the viewer. JVC's Rotary Optical Image Stabiliser (ROIS) corrects for lateral and vertical movement of the camera without the degradation of image quality associated with digital image stabilisation systems. The result is pristine HD images that remain sharp and stable.

# **Enhanced Features and User-Friendly Functionality for Creative Control**

## Manual Versatility, Automatic Flexibility

## Shooter-Friendly Controls and Layout

Ergonomics has played a major role in the design of the GY-HM150E.

The camera's handgrip makes the camera very comfortable to hold for any operator, even on long shoots. And despite its extremely compact dimensions,



• ND filter (OFF. +1/10ND)

setting, LoLux, Zebra,

Tele/Macro, etc.)

User1/User2/User3/User4/

**User5/User6** (allows user to predefine functions such as

Focus Assist, Colour Bars, TC

all the camcorder's main functions are accessible directly from controls and switches on the camera body, right where you would expect them to be.

- Lens zoom/Focus selector
- White balance selectable between preset and two user settings
- Gain (L, M, H)
- Full auto (on/off)
- Auto/Manual focus

#### **Focus Assist**

With the increased resolution of HD, accurate focusing is critical focusing errors that may pass unnoticed in SD video are far more obvious when watching in HD. JVC developed Focus Assist to make accurate HD focusing quick and easy. When Focus Assist is switched on, the image in the viewfinder or LCD monitor becomes monochrome and all objects that are in focus appear with coloured edges. Keeping the important elements in the picture in focus while shooting is greatly simplified.



Focus Assist OFF



Focus Assist ON

#### Comprehensive Auto Functions

In most ordinary shooting situations the automatic functions of the GY-HM150E take care of the technicalities, letting you focus on the action in the frame and getting the shot the way you want it.

#### Wired and Wireless Remote Control

The GY-HM150E comes with a wired remote interface (Ø 3.5mm connector) for operating the camcorder remotely when using a tripod, jib, crane or boom. An infrared remote control is also available, great for when an operator is unavailable or unnecessary.



#### 2.7-inch LCD Monitor

The 2.7-inch 16:9 aspect ratio LCD monitor provides not only an alternative to the viewfinder when shooting, it also displays a wide array of monitoring and setup indications. To the left of the screen is a mini joystick and push button for navigating menus and selecting options, as well as a zoom control and a recording start/stop button.

Zoom button

Recording \_\_\_\_\_ start/stop button



#### Versatile Manual Functions

For greater creativity and control, many of the camcorder's functions can be controlled manually, from shutter speed and exposure to horizontal and vertical image detail, gamma adjustment and brightness gain. Manual control can open the door to some great special effects, as well as enabling better footage to be shot in challenging shooting environments.

- LoLux mode a JVC exclusive feature that permits shooting in adverse lighting conditions
- H detail & V detail Adjustment • KNEE Setting
- Zebra pattern which range
- specification is possible
- Colour matrix/Gain Adjustment
- Gain settings of 0, 3, 6, 9, 12, 15, 18 dB & AGC can be assigned to the "L/M/H" gain switch
- Gamma Adjustment which gives rich expression of gradation




#### More Function Assignable Buttons for Enhanced Usability

The GY-HM150E is further equipped with three new USER buttons, resulting in a total of six buttons which can be assigned a range of useful functions: Focus Assist, Colour Bar, TC Setting, Tele Macro, Lolux, Zebra, Clip Continuous, Load File, OK Mark, Clip Cutter Trig, Backup Trig, AE Area, Clip Review, Rec, and Rec stop.

## **User-Friendly Functionality**

#### Pre Rec Mode

How many times have you missed a crucial moment because you didn't hit the record button in time? With Pre Rec enabled, the camcorder continuously buffers up to 5 seconds of video, so that when recording is started the cached video is included in the recorded file, giving you up to 5 second head start.



Retro cache recording period (Up to 5 sec.)

#### Time-Lapse

The enhanced time-lapse feature offers variable recording intervals and frequency settings, allowing for total control when creating time-lapse effects.

#### Video Output

### HOMI

For external monitoring or capture, the GY-HM150E is equipped with a variety of video output options, including HDMI<sup>™</sup> and component output for HD or downconverted SD video, and composite output for SD video only. HDMI<sup>™</sup> output is via a standard HDMI<sup>™</sup> connector and can output full HD video as well as uncompressed audio.

	HD	SD	
HDMI™	720p or 1080i	Downconverted 576i/p	
Component	720p or 1080i	Downconverted 576i	
Composite	-	Downconverted 576i	

No cross convert capability. Output signal format is deter

ned by System select and Connection setting in the menu.



Component out

#### GUI

The GUI can be viewed in both the LCD monitor and overlaid in the viewfinder. The high-resolution picture thumbnail display makes it a simple task to select clips visually for review, and more detailed file and file format, frame rate, resolution and time code data.



File content display



Item select over picture

#### Flexible Connections and Easy Monitoring

Versatile input switching and independent channel assignment allow both mic and line-level sources (such as wireless receivers) to be connected, and each XLR connector offers independent phantom power. Audio recording levels can be controlled automatically or manually, and there's an audio level meter in the viewfinder and

LCD monitor for easy monitoring.

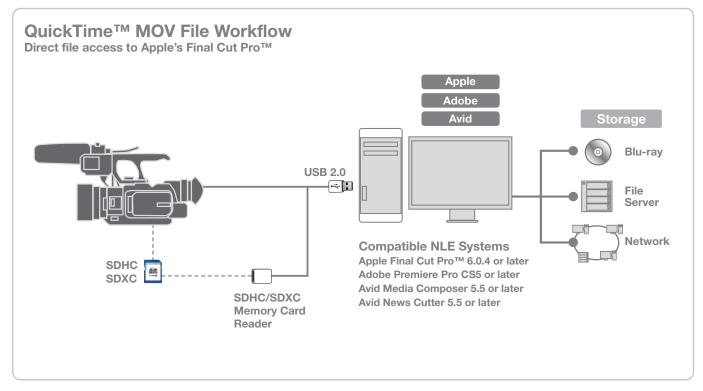


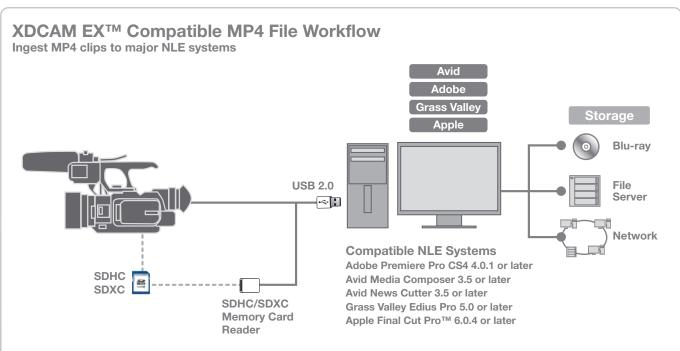


## GY-HM150E Editing Workflow

#### Native File Recording for Integrated Workflows

With Native File Recording, JVC has eliminated one of the main obstacles to achieving a smoother, more streamlined production workflow. Until now, ingesting footage into editing systems was a time consuming process. With Native File Recording, your footage is ready to edit the moment it's shot.





## ProHD Software

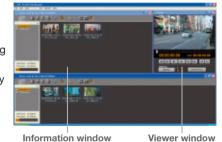
#### JVC ProHD Clip Manager

The ProHD Clip Manager for both Mac and Windows makes it easy to manage MP4 clips on the GY-HM150E's memory cards from your computer. With a few clicks of the mouse you can copy, move or delete clips, preview clip content, as well as view and edit clip metadata. A thumbnail view of all the clips in the current folder shows the content of each clip at a glance. Use the viewer to watch the whole clip, or change the clip's index frame used for

the thumbnail. You can also manage folders to keep your clips organised, and check the remaining free space on a card. The latest version of ProHD Clip Manager offers an even greater level of NLE compatibility by enabling MP4 files to be converted to M2T widely supported by NLEs.



#### Main screen for Windows®



Information window

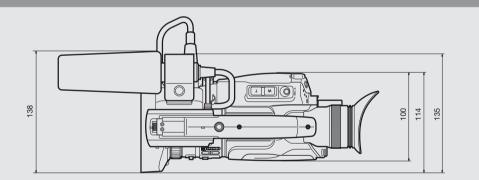
#### **ProHD Log and Transfer Plug-in**

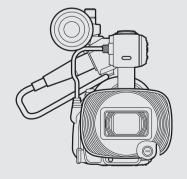
The ProHD Log and Transfer Plug-in is a plug-in for Apple's Final Cut Pro<sup>™</sup> that lets you drop MP4 files recorded on the GY-HM150E into the clip bin. With the plug-in installed, you can view thumbnails of the MP4 files on a memory card from the Log and Transfer screen of Final Cut Pro<sup>™</sup>. Simply drag and drop the thumbnails into the bin to automatically convert the clips to QuickTime<sup>™</sup>, ready for use.

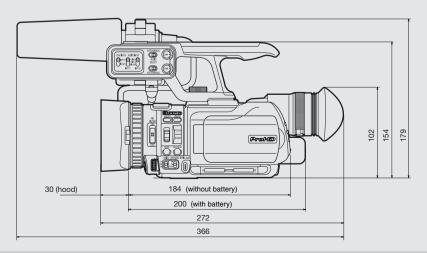


## Dimensions

Unit: mm







## GY-HM150E

#### [General]

Power requirement: DC 11 V (using AC adapter)/DC 7.2 V (using battery) Power consumption: 7.8 W (when LCD screen backlight is set to [STANDARD]) Dimensions (W x H x D): 366 mm x 179 mm x 138 mm Mass: Approx. 1.4 kg (including battery BN-VF823, SDHC/SDXC card and microphone) Temperature: Operating: 0°C to 40°C Storage: -20°C to 50°C Humidity: Operating: 35 % to 80 % RH Image pickup device: 3-chip 1/4" Progressive CCD Colour separation prism: 3-colour separation prism Sync system: Internal sync (built-in SSG) Filter diameter: When the hood is detached: 46 mm (screw pitch: 0.75 mm) Compatible with filter, tele-converter and wide-converter When the hood is attached: 72 mm (screw pitch: 0.75 mm) Compatible with filter only Lens: FUJIFILM F1.8 to 2.8, 10x, f=3.7-37 mm (35 mm conversion: 39 to 390 mm) ND filter: OFF, +1/10ND Gain: 0dB, 3dB, 6dB, 9dB, 12dB, 15dB, 18dB, Lolux, AGC Minimum illumination: 5lx (typical) (1920 x 1080 mode, F1.8, +18dB, with 16-frame accumulation) Electronic shutter: 1/3.75 to 1/10000. EEI Viewfinder: 0.24" LCOS, 260,000 pixels, 16:9, colour LCD monitor: 2.7" LCD, 230,000 pixels, 16:9, colour Supported media: SDHC (Class 6/10), SDXC Slots: x 2 Recording time: Approx. 25 minutes (8 GB SDHC/SDXC card, 35 Mbps, VBR mode) [Video/Audio] Recording file format: QuickTime™ File Format for Final Cut Pro™ (HD/SD)/ MP4 File Format (HD)/AVI type-2 File Format (SD) Recording format: Video: MPEG-2 long GOP HQ mode: VBR, 35 Mbps (Max) MPEG-2 MP@HL SP mode: CBR, 25 Mbps (1440 x 1080i)/ 19 Mbps (1280 x 720p24/25/30): MPEG-2 MP@H-14 19 Mbps (1280 x 720p50/60): MPEG-2 MP@HL SD Video: DV compression 4:2:0, 8-bit, 25Mbps Audio: LPCM 2ch, 48 kHz/16bit Video frame rate: NTSC settings: HQ mode: 1920 x 1080/59.94i, 29.97p, 23.98p, 1440 x 1080/59.94i, 1280 x 720/59.94p, 29.97p, 23.98p SP mode: 1440 x 1080/59.94i, 1280 x 720/59.94p, 29.97p, 23.98p PAL settings:

HQ mode: 1920 x 1080/50i, 25p, 1440 x 1080/50i, 1280 x 720/50p, 25p SP mode: 1440 x 1080/50i, 1280 x 720/50p, 25p

SD mode: 720 x 576/50i

Final Cut Pro<sup>--</sup> Is not supplied. Microsoff and Windows<sup>2</sup> are either registered trademarks or trademarks of Microsoft Corporation in the United States and/or other countries. Apple, Apple logo, Macintosh, QuickTime, and Final Cut Pro are trademarks of Apple Inc. registered in the United States and other countries. The SD, SDHC and BSDKD logo are trademarks of DC and Association. HDV and HDV logo are trademarks of Sony Corporation and JVC Kenwood Corporation. Product and company names mentioned here are trademarks or registered trademarks of their respective owners.



#### [Connectors]

#### [Accessories Provided]

Battery pack (BN-VF823) x 1, AC adapter (AP-V20M) x 1,

Battery charger (AA-VF8) x 1, Microphone x 1, Wireless remote control unit x 1, Component cable x 1, A/V cable x 1

#### ■ SDHC Class 6/10, SDXC recording time (approx.)

		MOV/AVI		
	SP		HQ	SD
	720p	1080i	720p/1080i	576i
4GB	22 min.	17 min.	12 min.	15 min.
8GB	45 min.	35 min.	25 min.	30 min.
16GB	1 hr. 30 min.	1 hr. 10 min.	50 min.	1 hr.
32GB	3 hr.	2 hr. 20 min.	1 hr. 40 min.	2 hr.
64GB (SDXC)	6 hr.	4 hr. 40 min.	3 hr. 20 min.	4 hr.

#### **Optional Accessories**



**BN-VF823U** Battery



AA-VF8 Battery charger

Simulated pictures.

The values for weight and dimensions are approximate. E.&O.E. Design and specifications subject to change without notice.

Final Cut Pro<sup>™</sup> is not suppli