SONY®





Sony Digital Recorder **HDW-D1800/HDW-1800**



HDW-D1800/1800 HDCAM Studio Recorders – Cost-effective Solutions for an Even Broader Spectrum of HD Opportunities

Since their introduction in 1997, a huge number of Sony HDCAMTM products have been adopted worldwide in a broad range of production areas such as dramas, documentaries, commercials, news gathering, and digital cinematography. Its stunning picture performance, comprehensive range of products, and bullet-proof reliability have made the HDCAM format the clear choice for these uses. Sony's commitment to continuous product development has now led to the creation of more affordable HDCAM equipment in the form of the new HDW-D1800 and HDW-1800 studio recorders.

Despite their affordable prices, they provide high picture performance, multi-format recording capability including 24P, frame-accurate editing capability, and high reliability – all inherited from the well-known HDW-2000 series VTRs. The HDW-1800 model is a studio edit recorder with HDCAM recording/playback capability, while the HDW-D1800 model

also offers legacy playback of Digital BetacamTM and MPEG IMXTM format tapes with an internal up-conversion capability. Both recorders have a built-in down-converter as standard, enabling SD/HD mixed operations as well as easy integration into existing SD-based editing environments. To accommodate the requirement for emerging HD formats, two types of powerful options are available: HKDW-104 for 720P and 2-3 pull-down output capability, and HKDW-105 for i.LINKTM HDVTM 1080i input. The front panel of both recorders features a jog/shuttle dial, and also a large color LCD screen that displays both playback pictures and various information such as timecode, audio level meters, and operational menus, offering great operational efficiency.

With the new HDW-D1800 and HDW-1800 studio recorders, the solid quality of the HDCAM format can now be easily used in more HD programming opportunities than ever before.

Features

High-Definition Picture Quality with the HDCAM Format

The HDW-D1800 and HDW-1800 recorders adopt the proven HDCAM format to record 1920 x 1080 resolution, high-definition component digital signals. The HDCAM format uses an extremely intelligent compression scheme with a high video bit rate of 140 Mb/s (data rate on tape of 185 Mb/s.) This allows the format to provide superb picture quality onto a highly robust and cost-effective 1/2-inch tape, with a design inherited from the Betacam series.

Interlace/Progressive Switchable Recording and Playback

An important element that makes the HDW-D1800 and HDW-1800 recorders so versatile is their ability to record and play back material recorded in multiple signal formats. They support both interlace and progressive recording modes with the following selectable frame rates: 1080/59.94i, 1080/50i, 1080/29.97PsF, 1080/25PsF, 1080/24PsF, and 1080/23.98PsF.

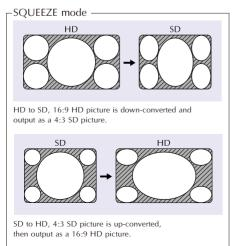
Up- and Down-conversion Capabilities with Selectable Picture Modes

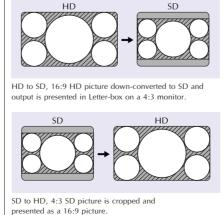
The HDW-D1800 and HDW-1800 recorders can output 525/59.94i and 625/50i signals in SD-SDI or analog composite from HDCAM playback. The HDW-D1800 can also output 1080i signals in HD-SDI from SD legacy playback. These up- and down-conversion capabilities provide unlimited operational flexibility. When monitoring such converted signals, the picture display mode can be selected from the following, depending on the type of application.

Powerful Legacy Playback Capability (HDW-D1800 only)

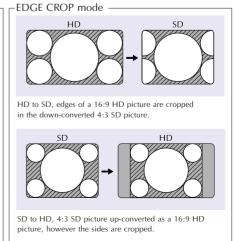
The HDW-D1800 recorder offers a powerful legacy playback capability for Digital Betacam and MPEG IMX format tapes. This allows flexible use of acquisition tools in the field, and easy integration into existing editing environments.







LETTER BOX mode



720P Conversion and 2-3 Pull-down Output

For further enhanced flexibility, the HDW-D1800 and HDW-1800 recorders provide the ability to output converted 720P signals when playing back 1080i material by use of the optional HKDW-104 board.

This board also provides 2-3 pull-down capability, enabling 23.98PsF/24PsF* material to be output as 59.94i signals.

* For 24PsF material, 2-3 pull-down output is available only when it is played back at the system frequency of 23.98 Hz. (In this case, its playback speed is reduced by 0.1%.)

Converted 720P Output

1080/59.94i, 1080/29.97P, 1080/23.98P, 525*	720/59.94P
1080/50i, 1080/29.97P, 1080/23.97P, 625*	720/50P

^{*}Conversion from SD material is available on the HDW-D1800 only.

HDV 1080i Stream Recording

Responding to the strong demand for a better, more cost-effective process of HDCAM/HDV mixed-format editing, the new HDW-D1800 and HDW-1800 recorders are equipped with a powerful HDV 1080i stream recording capability. With the addition of the HKDW-105 board, the HDW-D1800 and HDW-1800 recorders can accept an HDV 1080i compatible stream via a single i.LINK cable connection, without any conversion. This is an extremely powerful feature for users who want to shoot in HDV format and post in HDCAM format, or who want to use both HDCAM and HDV material at the same time.



Search Functions – Jog and Shuttle Mode

The HDW-D1800 and HDW-1800 recorders deliver recognizable color pictures in shuttle mode at speeds of up to 50 times normal playback. Jog operation is also possible,

at -1 to +2 times normal speed. High-quality jog audio is achieved, providing a responsiveness and sound quality reminiscent of Betacam SP machines.



4.3-inch Color LCD Screen

The control panels of these VTRs are simple and easy to use. They are equipped with a 4.3-inch (viewable area, measured diagonally) 16:9 color LCD screen, allowing users to view playback material and VTR setup menus. It is also possible to monitor output signals via 2-3 pull-down or converted 720P signals.



Video Monitor View



System Status View

Frame Accurate Editing

Insert and assemble editing with frame accuracy is possible on the HDW-D1800 and HDW-1800 recorders. Each video and audio channel can be edited independently.

Digital Audio Crossfade Function

The HDW-D1800 and HDW-1800 recorders feature Digital Audio Crossfade to achieve smooth audio transitions at audio insert edit points. Previously recorded audio signals are read in advance using pre-read heads and then re-recorded onto the same track after being mixed with the input signal. The crossfade duration can be selected from a range of values.

Dynamic Motion Control (DMC) Playback

The HDW-D1800 and HDW-1800 recorders also provide a DMC playback capability, which memorizes the tape speed trajectory over the DT (Dynamic Tracking) speed range.

Pre-read Editing

Equipped with advanced playback heads, these recorders offer a pre-read editing capability. This provides various application functionality, such as tiling with a signal VTR, A/B-roll with two VTRs, audio mix, and channel swap.

Versatile Interfaces

These recorders feature a wide range of interfaces including:

- HD-SDI input and output
- SD-SDI output
- Analog composite output
- Digital audio input and output
- Analog audio input and output
- Timecode input and output
- Reference input
- RS-422 9-pin remote interface
- Analog audio monitor output
- Video control interface
- Remote parallel 50-pin interface
- RS-232C remote interface

Easy Setup Using "Memory Stick" Media

With these recorders, users can store and recall VTR setup parameters onto optional Memory StickTM media, enabling quick and consistent setup of multiple VTRs.

Metadata Recording

The HDW-D1800 and HDW-1800 recorders are capable of recording metadata including UMID (Unique Material IDentifier) and shot marks, which are used for quick cue-up to scenes of interest. This metadata capability improves overall efficiency across the production process.



HDW-D1800 Front Panel

Rear Panels





Optional Accessories



RMM-131, Rack Mount Kit



9-pin Remote Cable



RM-280, Editing Controller*1



HKDV-900, HD Digital Video Controller*2



BCT-124HDL/64HDL/22HD, HDCAM Tape Cassette



BCT-HD12CL, Cleaning Cassette

HKDW-104, Pull-down/720P Board

HKDW-105, i.LINK (HDV) Input Board

^{*1} Supplied with a 9-pin to 4-pin remote cable (2 meters) for connection to the HDW-D1800/HDW-1800. For longer cable runs, a 10-meter cable is available as an option (1-832-104-11.)

^{*2} To connect the HKDV-900 with the HDW-D1800/1800 VTR, the optional video controller cable, RCC-1505H/1510H/1530H is required.

	7-1800 Specifications HDW-D1800	HDW-1800	
General			
Power requirements Power consumption	100 to 240 V		
Operating temperature	150 W +5 to +40 °C (41to 104 °F)		
Storage temperature	-20 to +60 °C (
Humidity	20 to		
Mass Dimensions (W x H x D)	22 kg (48		
ape speed	427 x 174 x 544 mm (16 7/	6 X 6 //6 X 21 1/2 IIICIIES)	
HDCAM	96.7 mm/s (59.94i, 29.97Psl 77.4 mm/s (24F		
Digital BETACAM MPEG IMX	96.7 mm/s 64.5 mm/s (525/59.94i),	<u>-</u> -	
HDCAM record/playback time	53.8 mm (625/50) 124 minutes (59.94i, 29.97PsF, with BCT-124HDL cassette) 149 minutes (50i, 25PsF, with BCT-124HDL cassette) 155 minutes (24PsF, 23.98PsF, with BCT-124HDL cassette) 40 minutes (59.94i, 29.97PsF, with BCT-40HD cassette) 48 minutes (50i, 25PsF, with BCT-40HD cassette)		
	50 minutes (24PsF, 23.98PsF	, with BCT-40HD cassette)	
ast forward/rewind time	Approx. 3 minutes (with	BCT-124HDL cassette)	
Shuttle mode			
HDCAM	Still to ±50 times normal speed Still to ±58 times normal speed Still to ±60 times normal speed	eed playback (50i, 25PsF)	
Digital BETACAM	Still to ±50 times		
MPEG IMX	normal speed playback Still to ±78 times	-	
Variable mode	normal speed playback		
HDCAM	-1 to +2 times norm	al speed playback	
Digital BETACAM	-1 to +3 times		
AADEC IVAV	normal speed playback		
MPEG IMX	-1 to +3 times normal speed playback	-	
Jog mode	Still to ±1 time norn	nal speed playback	
ervo lock time	0.6 s or less (59.94i, 29.9	7PsF, from standby on),	
oad/unload time	0.7 s or less (50i, 25PsF, 24PsF 6 s or less (both L		
oad/unload time nput/output	o s or less (both L	and 3 casselles)	
ID-SDI input	BNC x 1 (SMPTE 292M), S		
teference video input 1	BNC x 2 (with a loop-thr		
Reference video input 2	sync negative or Black BNC x 2 (with a loop-thr		
option: HKDW-104)	sync negative or Black		
Digital audio input	BNC x 2,	AES/EBU	
CH 1/2, CH 3/4)			
Analog audio input (CH 1/2)	XLR-3-pin type Low off: -60 dBu, high High off: +4 dBu, high High on: -4 dBm, 600 Ω	impedance, balanced impedance, balanced	
Time code input	XLR-3-pin type, female, x 1 (0.		
.LINK (HDV 1080i) input option: HKDW-105) HD-SDI output	BNC x 3 (SMPTE 292M inc	·	
SD-SDI output	Serial Digital (1.485 Gb/s) BNC x 3 (SMPTE 259M including one character out),		
	Serial Digital	(270 Mb/s)	
Analog composite output	BNC x 3 (RS-170A, including a sync negation of the	ive, 75 Ω	
Digital audio output	BNC x 4, AES/EBU (CH 1/2, CH 3/4, CH 5/6, CH 7/8)	BNC x 2, AES/EBU (CH 1/2, CH 3/4)	
Analog audio output (CH 1/2)	XLR-3-pin type, x 4, male	e, +4 dBm (600 Ω load),	
ime code output	Iow impedano XLR-3-pin type, male, x 1 (2.2 V		
Monitor output L/R	XLR-3-pin type, male, x 2 low impedance	(+4 dBm at 600 Ω load,	
Headphones	JM-60 Stereo phone jack (-∞ to -1	2 dBu at 8 Ω load, unbalanced	
Remote1 In	D-sub 9-pin, Sony 9-		
Remote i Out	D-sub 9-pin, Sony 9- D-sub		
Remote2 Parallel I/O	D-sub 5	i0-pin	
/ideo control	D-sub 9-pin (for connecti		
Others Processor adjustment range	Memory S	TICK SIOT	
/ideo level	±3 dB/-∞ to +3	dB, selectable	
Chroma level	±3 dB/-∞ to +3	dB, selectable	
et up/black level	±30		
Chroma phase/hue ystem sync phase	±30 ±15		
ystem SC phase	±200		
Digital video performance			
ampling frequency	Y: 74.25 MHz, R-Y		
Quantization Compression	10 bit/sample (compre Coefficient reco		
Channel coding	Coefficient recording system S-I-NRZI PR-IV		
rror correction	Reed-Solor		
analog composite output	0.0000000000000000000000000000000000000	0 E 4B/2 0 4B	
	0 to 5.75 MHz +	U.5 dB/-3.U dB	
	53 dR o	r more	
i/N ratio	53 dB o 2% or		
5/N ratio Differential gain Differential phase	2% or 2° or	less	
5/N ratio Differential gain Differential phase Y/C delay	2% or 2° or 20 ns c	less less r less	
Bandwidth S/N ratio Differential gain Differential phase Y/C delay K Factor (2T Pulse) Output SCH phase	2% or 2° or	less less r less less	

	HDW-D1800	HDW-1800	
igital audio performance			
ampling frequency	48 kHz (Synchronized with video)		
uantization	20 bits/sample		
/ow & flutter	Below measurable level		
leadrooms	20 dB (or 18 dB selectable)		
mphasis	T1=50 μ s, T2=15 μ s (on/off selectable in recording mode)		
ON/OFF selectable in REC mode)	(on/off selectable	e in recording mode)	
nalog audio output performance /D quantization	20 h:	to (o o manufle	
D/A quantization	20 bits/sample 20 bits/sample		
requency response	20 Hz to 20 kHz +0.5 dB/-1.0 dB (0 dB at 1 kHz)		
Dynamic range		t 1 kHz, emphasis ON)	
Distortion	Less than 0.05% (at 1 kHz, emphasis ON, reference level)		
rosstalk	Less than -80 dB (at 1 kHz, between any two channels)		
ue track		, , , , , , , , , , , , , , , , , , , ,	
ampling frequency	100 Hz to	12 kHz ±3 dB	
/N ratio	More than 45 dB (at 3% distortion level)		
Distortion	Less than 2% (THD at 1 kHz, reference level)		
Vow & flutter		n 0.2% rms	
Digital Betacam playback performan	ice		
lideo			
Bandwidth	Y: 0 to 5.75 MHz	-	
	+0.5 dB/-0.5 dB		
	R-Y/B-Y: 0 to 2.75 MHz +0.5 dB/-0.5 dB		
S/N ratio	+0.5 dB/-0.5 dB 62 dB or more	-	
K-factor	1% or less	_	
Digital audio (CH 1 to 4)	1 /0 01 1033		
Frequency response	20 Hz to 20 kHz	_	
14,,	+0.5 dB/-1.0 dB		
Dynamic range	95 dB (at 1 kHz,	_	
, ,	emphasis ON)		
Distortion	0.05% or less (at 1 kHz,	-	
	emphasis ON,		
	reference level (+4 dBm))		
Wow & flutter	Below measurable level	-	
nalog audio (cue track)			
Frequency response	100 Hz to 12 kHz	-	
	+3 dB/-3 dB		
S/N ratio	45 dB or more	-	
D'atan'an	(at 1 kHz, emphasis ON)		
Distortion	2% or less (THD at 1 kHz, reference level)	-	
Wow & flutter	Less than 0.2% rms		
APEG IMX playback performance	Less than 0.2 % this	_	
ideo			
Bandwidth	Y: 0 to 5.75 MHz	_	
	+0.5 dB/-2.0 dB		
	R-Y/B-Y: 0 to 2.75 MHz		
	+0.5 dB/-2.0 dB		
S/N ratio	56 dB or more	-	
K-factor (2T pulse)	1% or less	_	
rigital audio (CH 1 to 8)			
Frequency response	20 Hz to 20 kHz	-	
	+0.5 dB/-1.0 dB		
	(0 dB at 1 kHz)		
Dynamic range	90 dB or more	-	
	(at 1 kHz, emphasis ON,		
Distriction	16 bits/48 kHz)		
Distortion	0.05% or less (at 1 kHz, emphasis ON,	_	
	reference level (+4 dBm))		
Others	Telefelice level (#4 dBIII))		
upplied accessories	Operation manual (CD-ROM x1)	Installation manual (v1) One	
-p	I	,	

SONY

©2006 Sony Corporation. All rights reserved.
Reproduction in whole or in part without written permission is prohibited.
Features and specifications are subject to change without notice.
All non-metric weights and measurements are approximate.
Sony, HDCAM, CineAlta, Digital Betacam, MPEG IMX, Betacam, i.LINK and Memory Stick are trademarks of Sony.
HDV is a trademark of Sony Corporation and Victor Company of Japan, Limited.



Distributed by