



PT-LB90NTE PT-LB90E PT-LB78VE PT-LB75VE

## **Versatile Performance** with

## **Eco in Mind**



# Bright, Easy-to-Use, Dust-Resistant Portable Projectors

The Panasonic LB90 Series is designed for people who want a projector with excellent basic performance and ease of use—in both portable and ceiling-mounted applications. This versatile series ensures solid performance with a **dust-resistant structure**, which minimises any dust-related image degradation, and a low standby power consumption of 0.9 W\*1 to reduce environmental impact.

The PT-LB90NTE also features a **network function** that allows wireless/wired LAN configurations. Connecting the projector to a wireless LAN system further boosts the layout flexibility during presentations.

Wired LAN connection enables remote operation, which is especially **ideal for ceiling-mounted use**.

Multi Projector Monitoring and Control Software, which lets you monitor and control several Panasonic projectors from a single computer, is also available.

The compact body of the LB90 Series is filled with Panasonic projector technologies to meet needs of many kinds.





<sup>\*1</sup> In Eco Standby mode, network functions such as Standby On via LAN are not available, and only certain commands can be received from RS-232C control.

### **Versatile Basic Performance**

### An Ecological Design with a Reliable Dust-Resistant Structure and Low Standby Power Consumption of 0.9 W<sup>\*1</sup>






Touch-sensor controls on the top.

### **Dust-Resistant Structure Minimises Image Degradation**

After a projector has been used for some time, dust particles that have entered the interior accumulate on the optical components and lower their performance. The LB90 Series prevents this with a unique dust-resistant structure. The LB90 Series has touch-sensor controls that eliminate the gaps around conventional buttons, and a lens cover. The design also incorporates a cover that protects the zoom/focus ring when not in use. These features combine to help reduce dust entry. And they all work together with the high-performance Micro Cut Filter, which effectively traps dust particles, to minimise brightness degradation.



A zoom/focus ring cover and lens cover.



### Daylight View 4 Offers Clear, Crisp Images Even in Bright Surroundings\*2

Daylight View 4 mea-**Daylight** sures the surrounding illumination with a

built-in ambient light sensor, and corrects the image in real-time to project clear, crisp images even in brightly lit rooms. It improves perceived sharpness, brightness and contrast, and projects lifelike images with remarkable depth.



Simulated image with Daylight View 4 turned off. Overall contrast appears lower, and images in dark areas cannot be seen





### Low Standby Power Consumption of 0.9 W\*1

The ecological design of the LB90 Series greatly reduces its environmental impact. In Eco Standby mode, power consumption is only 0.9 W\*1. This reduction brings standby power consumption down to about 1/3 the level of previous Panasonic models\*3. As examples of other environmental design features, no styrofoam is used in packing materials, no halogenated flame retardants are used in the cabinet, lead-free glass is used for the lens, and an Auto Off Timer switches the projector to Standby mode when no input signal is received for a preset time. The LB90 Series also complies with the standards of the RoHS Directive\*4.

### Eco Information

- No styrofoam is used in packing materials.
- No halogenated flame retardants are used in the cabinet.
- Lead-free glass is used for the lens.
- An Auto Off Timer switches the projector to Standby mode when no input signal is received for a preset time.

<sup>\*1</sup> In Eco Standby mode, network functions such as Standby On via LAN are not available, and only certain commands can be received from RS-232C control.

\*2 There is no actual change in the rated brightness or contrast ratio.

\*3 Reduced from 3 W in the PT-LB80NTE to 0.9 W in the PT-LB90NTE.

<sup>\*4</sup> Restriction of the use of certain Hazardous Substances. The specified toxic substances used in the electrical and electronic equipment that is manufactured and distributed within Europe are controlled (the six substances are lead, mercury, cadmium, hexavalent chromium, polybrominated biphenyls (PBB), and polybrominated diphenyl esters (PBDE)), and all Panasonic projectors comply with the standards of

### Wired/Wireless LAN Compatible Network Functions

(Only on the PT-LB90NTE)



### Quick and Easy Set-Up for Flexible **Presentations**

The Wireless Manager ME5.5 application that is included with the projector makes it easy to send and display a computer screen when the PC and projector are connected to a wired or wireless\*5 LAN system. You can also send audio\*6 and video\*7 files. The application is compatible with both Windows® and Macintosh, and can be used with a wide range of computers. Wireless Manager ME 5.5 operation can be controlled with the launcher that is displayed on the PC screen. Its graphic display further simplifies operation. When connected to a wireless LAN\*5 system, you don't need to connect a VGA cable to the PC, so set-up is quick and easy, and the layout is highly flexible. You can also project several PC screens, so meetings with a large number of participants can proceed smoothly.



Launcher for Windows®



Launcher for Macintosh

### Multi-Live Mode

You can simultaneously display up to 16 computer screens, opening the door to a variety of new projector applications.

### Four-Window Multi Style

This style displays up to four computer screens at a time. Great for ensuring that all members of a meeting are able to participate.

#### Four-Window Index Style

This one displays thumbnails of four computer screens. From it, you can display a full-size screen of any selected PC by wireless remote control Ideal for presenter-led meetings.

### 16-Window Index Style

This style displays thumbnails of 16 computer screens. Good for displaying a list of computers.



### Projector Signal Map (S-MAP)

The Projector Signal Map graphically displays all of the presently connectable projectors in three levels that indicate the strength of the wireless signals between the projectors and your computer. This lets you easily search for the projectors you want even when wireless projectors are being used in adjacent conference rooms or classrooms.



#### \*5 If your computer does not have a wireless LAN function, it will require a wireless LAN card. Only Macintosh computers with a builtin LAN function can be used.

### **Easy Remote Operation**

A Web browser on a computer connected through a wireless\*5 or wired LAN system lets you remotely operate projectors and check their status. An e-mail messaging function can also notify you when a lamp needs replacement, and indicate the overall projector status. In addition, Multi Projector Monitoring and Control Software\*8 is available for monitoring and controlling multiple Panasonic projectors from a single PC. The wired LAN terminal is compatible with PJLink™(Class1), an open protocol that is used by many manufacturers, to enable integrated control of systems that contain different brands of projectors.

**PJ**Link<sup>™</sup> PT-LB90NTE IAN

Remote operation using a Web browser.



Basic concept of the Multi Projector Monitoring and Control Software

Wireless Manager ME 5.5 system requirements OS Microsoft® Windows® 2000 Professional SP4,
OS Microsoft® Windows® 2000 Professional SP4,
Windows® XP Professional, Windows® XP Home
Edition, Windows® XP Tablet PC Edition 2005,
Windows Vista® Ultimate 32-bit, Windows Vista®
Business 32-bit, Windows Vista® Home Premium 32-bit, Windows Vista® Home Basic 32-bit
Apple Mac OS X 10.4 (Tiger) and OS X 10.5
(Leopard)
NOTE: Some functions are not available with
Windows Vista® and Mac
Web browser Windows®: Internet Explorer 6.0 or later
Macintosh: Safari 2.0 or later
CPU Windows®: Intel® Pentium® III or higher, or other
compatible processor (1 GHz or higher is recom- mended.)
Mac OS X: 1-GHz or higher PowerPC G4, or 1.8-GHz or higher Intel® Core™ processor
Memory 256 MB or more (512 MB or higher is recommended
for Mac OS X)
Free hard disk space 60 MB or more
Hardware conditions CD-ROM drive or DVD drive
Wireless LAN IEEE 802.11b/g compatible (built-in wireless LAN
system or external IEEE 802.11b/g LAN card must be installed and running normally.)
NOTE: Some IEEE 802.11g/b wireless LAN may not allow connection to the projector.
For Mac OS. Built-in IEEE 802.11b/g wireless LAN
adapter must be installed and running normally.
Wired LAN connector RJ-45

The With Windows Vistas computers, it is necessary to log on to the administrator's account.

To With Windows Vistas computers, it is necessary to log on to the administrator's account.

To DVD video, Blu-ray video and other content covered by DRM (Digital Rights Management) cannot be transmitted.

<sup>\*8</sup> Freeware. This software is available at http://panasonic.net/avc/projector/download/

### Handy Functions for a Variety of Applications

### **Convenient and Easy Functions for Portable Use**

- · The compact, lightweight body (approximately 2.96 kg (6.5 lbs)) makes it easy to move the projector from one classroom or conference room to another.
- · With Speed Start, the image appears in about three seconds\*9 after you press the power button.
- · Auto Setup automatically corrects the image position, dot clock and clock phase when the projector's input signal changes.
- · Auto Signal Search automatically detects what kind of source is connected and begins projection.\*10
- · With Real-Time Keystone Correction, the projector automatically senses if you adjust its angle (in the vertical direction) during operation and instantly makes whatever keystone correction is necessary for optimal viewing.
- · Whiteboard and Blackboard modes are convenient when projecting in rooms that don't have a



- · Direct Power Off uses accumulated power to keep the cooling fan operating until the lamp is cooled, so you can disconnect the power cable immediately after use.
- A soft carrying case with shoulder belt is supplied.



### **Convenient Functions for Ceiling-Mounted Use**

· Versatile interfaces: Interfaces include two computer (RGB) inputs, a wired LAN terminal\*11, and a serial (RS-232C) terminal for external control. The serial terminal has an emulator function that lets you continue using existing control systems when replacing a previous Panasonic model. It is also possible to output audio during Standby mode. This is convenient when connecting an external audio sys- $\text{tem}^{\star 12}$  through the projector.





NOTE: The photo shows the rear terminals for the PT-I R90NTF

· The lamp can be easily replaced from the rear panel without having to remove the projector from the ceiling mount bracket.



· Direct Power Off lets you turn off the room's main power switch without turning off the projector individually, so you can leave the room right after a meeting ends.

### **Effective Theft Prevention with the** Startup Logo

You can change the default Panasonic start up logo to any logo you want. A new logo can be easily uploaded by connecting a computer to the LB90 Series through the LAN\*13 or serial connection by using the Logo Transfer Software\*14. An abundance of other security measures are also included, such as a security anchor, a user password, a control panel lock, and text superimposing.





### Quiet, 29dB\*15 Silent Design

This helps maintain people's attention on the discussion taking place or the screen image during quiet scenes.

### **Easy-to-Use Remote Control**

The large buttons and long operating range of the wireless remote control make it easy to use. During Wireless Live mode on the PT-LB90NTE, you can also shift between Microsoft® PowerPoint® pages by remote control. Plus, a frequently used function can be assigned to the Function button (located on both the remote and the main unit) for instant recall.



Function button





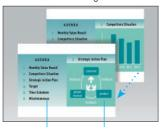
Two signal emitters extend the remote control range.

Function button on the main unit.

NOTE: The photo shows the remote control for the PT-I ROONTE

#### Other Features

 Index Window\*<sup>16</sup>: You can split the screen into two windows, right and left, and display a frozen (still) image in one and a real-time action image in the other.



A frozen image A real-time action image

- · Digital Zoom: Expands selected parts of the display up to three times their original size\*17.
- · AV mute: Temporarily turns off both the image and the sound.
- Selectable 17-language on-screen menu.



All LB90 Series projectors are carefully manufactured at the Panasonic factory in Japan, under strict quality control. This is another, very important advantage of a Panasonic projector.

- With the Startup Logo function turned off
- \*10 Searches for approximate \*11 Only on the PT-LB90NTE. mately 3 minutes after the power is turned on.
- \*12 Requires speakers and an audio amplifier \*13 Only the PT-LB90NTE is compatible.
- \*14 If required, download at http://panasonic.net/avc/projector/download/. Uploadable still images are limited to 1024 x 768 pixel bitmap files. Also, the application will reduce the number of colours to 191.
- \*15 With the lamp power in Eco mode. \*16 Cannot be used during wireless projection
- \*17 Up to two times their original size when using video/S-video signal input

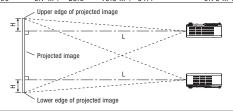
### Specifications (The specifications and design are subject to change without notice as product development proceeds.)

Models		PT-LB90NTE	PT-LB90E	PT-LB78VE	PT-LB75VE	
Power supply			100-240 V	AC, 50/60 Hz		
Power consumption		300 W				
		(0.9 W*1 in eco standby mode. 20 W in normal standby mode. 23 W in normal standby mode when set to audio monitor out and with fan stopped.)	(0.9 $W^{*1}$ in eco standby mode. 15 W in normal standby mode. 18 W in normal standby mode when set to audio monitor out and with fan stopped.)			
Optical system		Dichroic mirror separation/prism synthesis system				
LCD panel	Panel size	0.63" (16 mm) diagonal, 4:3 aspect ratio				
	Display method	Transparent LCD panel (x 3, R/G/B)				
	Drive method	Active matrix				
Pixels		786,432 pixels ((1,024 x 768) x 3 panels)				
Lens		Manual zoom (1:1-1:1.2), manual focus, F 1.65-1.93, f 18.53-22.18 mm				
Throw ratio		1.4–1.7:1				
Lamp		220 W UHM lamp (The lamp replacement cycle is 3,000 hours.)*2				
Projection size (diagonally)		33-300 inches (4:3 aspect ratio)				
Colours			Full colour (16,7			
Brightness*3		3,500 lui		3,000 lumens	2,600 lumens	
Centre-to-corner uniformity*3		85 %				
Contrast ratio *3			500:1 (full			
Resolution (RGB)		1,024 x 768*4				
Scanning frequency	RGB	Horizontal: 15–91 kHz, Vertical: 50–85 Hz				
	YPBPR/YCBCR	480i (525i): fн 15.75 kHz; fv 60 Hz 480p (525p): fн 31.5 kHz; fv 60 Hz	576i (625i): fr 15.63 kHz; fv 50 Hz 576p (625p): fr 31.25 kHz; fv 50 Hz	720p (750p): fn 45.00 kHz; fv 60 Hz 720p (750p): fn 37.50 kHz; fv 50 Hz	1080i (1125i): fн 33.75 kHz; fv 60 Hz 1080i (1125i): fн 28.13 kHz; fv 50 Hz	
	S-Video/Video	NTSC, NTSC4.43, PAL-M, PAL60: fn 15.75 kHz; fv 60 Hz PAL, SECAM, PAL-N: fn 15.63 kHz; fv 50 Hz				
Optical axis shift		5:1 (fixed)				
Keystone correction range		Vertical: ±30°				
On-screen menu		17 languages: English, French, German, Spanish, Italian, Korean, Russian, Chinese, Japanese, Swedish, Norwegian, Danish, Portuguese, Polish, Hungarian, Czech, and Thai				
Installation		Front/rear ceiling/desk (menu selection)				
Built-in speakers		1.0 W (monaural) output power				
Terminals	COMPUTER 1 IN	D-sub HD 15-pin x 1 (RGB/YPsPR/YCsCR x 1)				
	COMPUTER 2 IN	D-sub HD 15-pin x 1 (RGB/YPsPR/YCsCs x 1)				
	VIDEO IN	RCA pin x 1 (Composite video x 1)				
	S-VIDEO IN	Mini DIN 4-pin x 1 (S-Video x 1)				
	AUDIO IN	RCA pin x 2 (L-R x 1 for VIDEO/S-VIDEO)				
	COMPUTER AUDIO IN	M3 x 1 (L-R x 1 for COMPUTER 1/COMPUTER 2)				
	VARIABLE AUDIO OUT	M3 x 1 (L-R x 1)				
	SERIAL	D-sub 9-pin x 1 (RS-232C)				
	LAN	RJ-45 x 1, compatible with PJLink™ (class 1), 10BASE-T/100BASE-TX		-		
Power cord length		2 m (6 <sup>-</sup> 7')				
Cabinet material		Moulded plastic (PC+ABS)				
Dimensions (W x H x D)		368 x 88 x 233 mm (14-1/2" x 3-15/32" x 9-3/16)*5				
Veight*6		Approx. 2.96 kg (6.5 lbs.)				
Operation environment	Chandand	Temperature: 0°-40°C (32°-104°F), Humidity: 20%-80% (no condensation)				
Wireless LAN	Standard	IEEE802.11b/g		-		
	Infrastructure mode	WPA-PSK (TKIP/AES), WPA2-PSK (TKIP/AES), 128/64-bit WEP		-		
	Ad-hoc mode	128/64-bit WEP		-		
Supplied accessories			re lock, wireless remote control, batterie:	s for remote control (R6/LR6 type batter	y x 2), VGA cable, carrying bag	
••		Wireless Manager ME 5.5 (CD-ROM)		_	, ,, , , , , , ,	

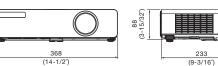
<sup>\*1:</sup> In eco standby mode, network functions such as Standby On via LAN are not available, and only certain commands can be received from RS-232C control. \*2: The above value is the maximum cycle for projector usage in which the lamp is turned on for 3.5 hours and then off for 30 minutes. The lamp replacement cycle will be shorter if the lamp is turned on more frequently or if it is kept on consecutively for a longer period of time. \*3: Measurement, measuring conditions, and method of notation all comply with ISO 21118 international standards. \*4: Input signals that exceed this resolution will be converted to 1,024 x 768 pixels. \*5: Protruding parts not included. \*6: Average value.

### Projection Distance (Screen aspect ratio = 4:3)

Project size (diagonal)	Projection distance (L) Min (wide) Max (telephoto)		Height from the edge of screen to centre of lens (H)
0.84 m / 33"	-/ -	1.1 m / 3.7	0.08 m / 0.28′
1.02 m / 40"	1.1 m / 3.7'	1.4 m / 4.5′	0.10 m / 0.33´
1.52 m / 60"	1.7 m / 5.6′	2.1 m / 6.8'	0.15 m / 0.50′
2.03 m / 80"	2.3 m / 7.6'	2.8 m / 9.1'	0.20 m / 0.67
2.54 m / 100"	2.9 m / 9.5'	3.5 m / 11.4'	0.25 m / 0.83
3.81 m / 150"	4.3 m / 14.3′	5.2 m / 17.1′	0.38 m / 1.25´
5.08 m / 200"	5.8 m / 19.0'	7.0 m / 22.9'	0.51 m / 1.67′
7.62 m / 300"	8.7 m / 28.6'	10.5 m / 34.4'	0.76 m / 2.50′



### **Dimensions**



### **Optional Accessories**







- The projector uses a high-voltage mercury lamp that contains high internal pressure. This lamp may break, emitting a large sound, or fail to illuminate, due to impact or extended use. The length of time that it takes for the lamp to break or fail to illuminate varies greatly depending on individual lamp characteristics and usage conditions. The brightness of the lamp will gradually decrease with use.
- The projector includes consumable parts. The frequency of replacement for the lamp and other consumable parts will increase if the projector is subjected to extended, continuous use. For details, please consult a service representative.

### anasonic

### Projectors Global Web Site

### http://panasonic.net/avc/projector







unit mm (inches)

Factories of Systems Business Gr the Environmental Management of

Weights and dimensions shown are approximations. Specifications are subject to change without notice. Product availability differs depending on region and country. This product may be subject to export control regulations. Intel, Pentium, and Intel Core are trademarks or registered trademarks of Intel Corporation or its subsidiaries in the United States and other countries. Microsoft, Windows vista and Windows are either registered trademarks of trademarks of the Corporation, in the United States and/or other countries. Apple, Mac, Mac OS, and Macintosh are trademarks of Apple Inc., registered in the U.S. and other countries. PowerPC is a trademark of International Business Machines Corporation, registered in the U.S. All other trademarks are the property of their respective trademark owners. Projection images simulated.