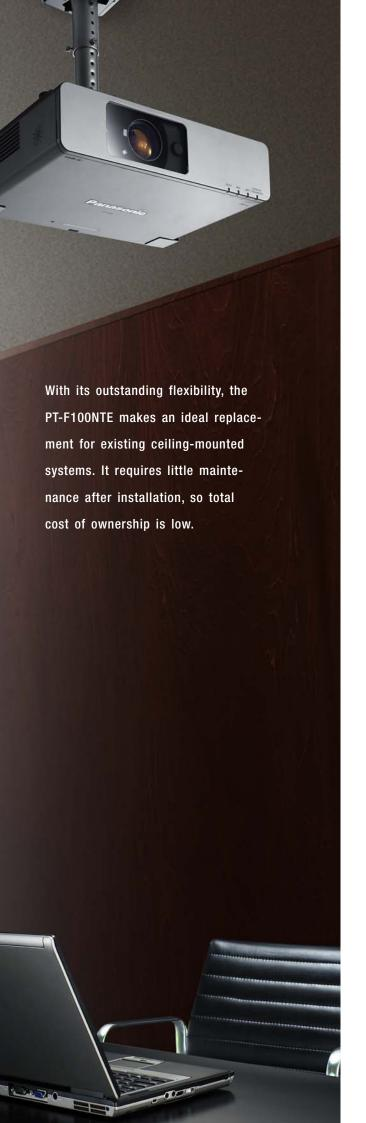
PT-F100NTE **Panasonic** ideas for life World Market Forecast 12,000 10,000 4,000





A Bright Choice for New Installations and Replacement Use

Advanced Technologies that Maintain High Brightness Over a Longer Service Life

Auto Rolling Filter (ARF) and Anti-Dust Design

A Micro Cut Filter, a high-efficiency electrostatic filter, with superior dust-collecting performance combines with Panasonic's original



Auto Rolling Filter and anti-dust design to minimise brightness loss due to dust accumulation. The Auto Rolling Filter periodically winds the used section into the casing so that a fresh section of filter is exposed. Thus, peak performance is maintained. In developing the anti-dust design, Panasonic totally reengineered the airflow path, from intake to exhaust, to create a cabinet that hermetically seals off the projector interior. This design and the Auto Rolling Filter team up to keep the air inside the projector dust-free at all times.

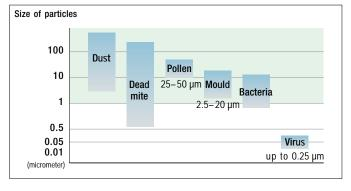




Micro Cut Filter

A high-efficiency electrostatic filter in the air intake section

traps dust particles that are 1 microns* or larger. By capturing approximately 7 times as much dust as our previous filters, it guards against optical blocks and reduces the penetration of dust into the interior to provide stable operation by preventing drops in brightness.



The PT-F100NTE is a high-performance LCD projector designed for use in fixed installations. It combines Panasonic's original Auto Rolling Filter with a new lamp drive system to deliver crisp, bright images over extended periods of time. The PT-F100NTE also offers outstanding installation flexibility, with 2x zoom lens, lens shift and wireless/wired LAN functions that accommodate everything from permanent ceiling-mounted use to simple placement on a shelf. Whether you're looking to install a new system or considering a replacement, Panasonic answers the call for projectors that provide long-lasting brightness, simple maintenance, and easy, casual use even in fixed installations.







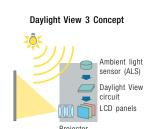


New Drive System for Optimal Lamp Performance

Lamps used in a projector require much higher precision than ordinary household lamps. Panasonic employs a number of new technologies—including a new drive system—that help maintain optimal lamp performance for longer-lasting brightness.

Daylight View 3 Technology: Enhanced Perception of Brightness and Contrast*

The PT-F100NTE features Panasonic's Daylight View 3 technology, which uses an adaptive low-pass filter to optimise the dark parts of the image. This makes images seem brighter and higher in contrast, so they appear crisp, vivid and easy to see even in brightly lit rooms. Daylight View 3 also includes a built-in ambient light sensor that automatically detects room brightness and adjusts



Daylight

* There is no actual change in the rated brightness or contrast ratio.



operation accordingly.



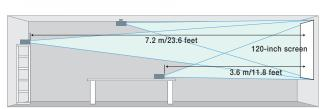


Simulated image with Daylight View 3 turned off. Overall contrast appears lower, and images in dark areas are blackened.

Convenient features for fixed installation

Wide 2x Zoom and Horizontal/Vertical Lens Shift Give You More Installation Flexibility

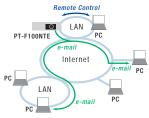
The PT-F100NTE can project a 120-inch image from any distance between 3.6 m (11.8 feet) and 7.2 m (23.6 feet). In new installations, this lets you accommodate a wide range of



room sizes and shapes. And when replacing existing projectors, the new 2x zoom greatly expands your installation flexibility.

Wired LAN: Web Browser Control/Monitoring, E-Mail Message Alert

Anybody can operate the PT-F100NTE by remote control or monitor its status over a LAN network, because it is all done using the computer's familiar web browser. Furthermore, the projector sends an e-mail message to notify the operator when an error has occurred, or a lamp needs to be replaced.





PJLink™ compatibility

The LAN terminals support PJLink™ class 1 connection. Control with the same specifications is also possible when used in a multi-projector system with projectors of another brand.



Direct Power Off

Because the cooling fan keeps operating until the lamp is cooled, you can turn off the room's main power without waiting for the projector to cool down.

Easy Lamp Replacement from the Rear

For easier maintenance, you can replace the lamp from the rear. The lamp is easily replaced even after the projector is installed on the ceiling.





The front panel covers the lens to keep it clean from dust, and conceals the controls to prevent accidental misoperation. It can be opened for easy access to controls even after the projector is installed on the ceiling.

Abundant connection terminals

Designed for versatility, the PT-F100NTE comes equipped with a host of connection terminals. The RS232C specifications are the same as in previous Panasonic models, so replacement is quick and easy.



Easy-to-Use Remote Control with Laser Pointer

The supplied remote control features a number of wireless projection controls, including Microsoft® PowerPoint® page up/down capability. The control range and distance have been extended, and the buttons are now larger and easier to use.



Equipped with two transmitters for an extended remote control range.



Wireless Functions Add Versatility

Easy Wireless Projection from Multiple PCs

With the PT-F100NTE's wireless capability, you don't need cables to connect a PC. That means it's easy to bring in a laptop (with a wireless LAN function) and deliver a smooth, has-



Wireless Manager Control Panel (Launcher)

To begin wireless projection, simply use the cent

To begin wireless projection, simply use the control panel (launcher) displayed in the PC window.



sle-free presentation. You can make the settings for wireless connection quickly and easily using Wireless Manager ME 4.0 software. When the presentation is finished, Wireless Manager

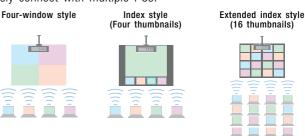
restores the PC to its previous LAN settings, so the PC is ready to reconnect to your LAN. Functions include Live mode and Multi-Live mode. In Live mode, the image projected is identical to the image seen on the PC screen. In Multi-Live mode, you can wirelessly connect with multiple PCs.



Virtual Remote Control

The same graphics used on the projector's remote control can be displayed on the PC screen. This makes it easy to operate

the projector right from the PC, with-



A Wide Variety of Wireless Functions

The PT-F100NTE provides a host of convenient wireless functions, including Wireless Prompter (Secondary Display Transmission), selective area transmission and a 16-window index style that lets you project images from up to 16 PCs at the same time. Wireless transmission is possible from one PC to a maximum of eight projectors at a time.

Other Valuable Features

- Anti-theft features: Security anchor, user password, control panel lock and text superimposing
- HDTV compatibility
- Full compatibility with sRGB colour space for accurate colour reproduction (in natural mode)



Security anchor

- Picture mode selection (standard/dynamic/natural)
- Blackboard mode allows you to project images onto an ordinary classroom or conference room blackboard
- Shutter function for image/sound muting
- Selectable 17-language onscreen menu

Specifications

Power supply 100-240 V AC, 50/60 Hz Power consumption 330 W (Approx. 3.5 W in standby mode with fan stopped)

LCD panel Panel size 0.7" (17.78 mm) diagonal

(4:3 aspect ratio)
Transparent LCD panel (x 3, R/G/B) Display method

Drive method Active matrix

786,432 (1,024 x 768) x 3, **Pixels** total of 2,359,296 pixels

Pixel configuration Stripe

Manual zoom (1:1-1:2), manual Lens

focus, F 1.7–2.6, f 21.6–43.0 mm 250 W UHM™ lamp Lamp 33-300 inches/838-7 620 mm

Projection size diagonally (16:10 aspect ratio) colours Full colour (16,777,216 colours)

3,200 lumens **Brightness** Centre-to-corner uniformity 80%

Contrast ratio 400:1 (full on/full off) 1,024 x 768 pixels Resolution (RGB) *1

Scanning frequency RGB

Horizontal: 15-91 kHz. Vertical: 50-85 Hz

480i (525i): fH 15.75 kHz; fv 60 Hz **YP_BP_R** 576i (625i): fH 15.63 kHz; fv 50 Hz 480р (525р): fн 31.50 kHz; fv 60 Hz 576p (625p): fH 31.25 kHz; fv 50 Hz

720/60p (750/60p): fh 45.00 kHz; fv 60 Hz

720/50p (750/50p): fH 37.50 kHz: fv 50 Hz

1080/60i(1125/60i):

fh 33.75 kHz; fv 60 Hz 1080/50i(1125/50i):

fH 28.13 kHz; fv 50Hz NTSC, NTSC4.43, PAL-M, PAL60: S-Video/Video

fн 15.75 kHz; fv 60 Hz PAL, SECAM, PAL-N:

fн 15.63 kHz; fv 50 Hz Ontical axis shift *2 Vertical: ±50%, horizontal: ±32% Keystone correction range

Vertical: ±30° On-screen menu 17 languages: English, French, German, Spanish, Italian, Korean, Russian. Chinese, Japanese

Swedish, Norwegian, Danish, Portuguese, Polish, Hungarian, Czech, and Thai

Installation Front/rear ceiling/desk (menu selection) **Built-in speakers** 4 cm (round), x 1

3.0 W (monaural) output power

COMPUTER 1 IN D-sub HD 15-pin x 1 COMPUTER 2 IN/COMPUTER 1 OUT

D-sub HD 15-pin x 1 (input/output

selectable using on-screen menu) COMPONENT IN RCA pin x 3

VIDEO IN RCA pin x 1 S-VIDEO IN Mini DIN 4-pin x 1 **AUDIO IN (COMPUTER 1)**

M3 (stereo) x 1 AUDIO IN (COMPUTER 2)

Terminals

M3 (stereo) x 1

AUDIO IN (COMPONENT/VIDEO/S-VIDEO)

RCA pin (L, R) x 1 AUDIO OUT M3 (stereo) x 1 (variable) SERIAL D-sub 9-pin x 1 (RS-232C)

REMOTE D-sub 9-pin x 1 LAN

10BASE-T/100BASE-TX/1000BASE-T

Power cord length 2 m (6'7")

Moulded plastic (PC+ABS) Cabinet material Dimensions (W x H x D)

432 x 124.5 x 319 mm (17" x 4-29/32" x 12-9/16") 6.2 kg (13.7 lbs.)

Weight Operating environment

0°-40°C (32°-104°F) Temperature Humidity 20%-80% (no condensation)

Wireless I AN

Standard IF.EE802.11b/g Approx. 30 m (98'5") Operation range *3

Wireless Remote Control Unit

Power supply

3 V DC (AA battery x 2) Approx. 15 m (49'3') when operated Operation range* from directly in front of the signal

receptor

Dimensions (W x H x D)

48 x 163 x 24.5 mm

(1-7/8" x 6-13/32" x 31/32") Weight 117 g (4.1 oz) (including batteries)

*1: Input signals that exceed this resolution will be converted to 1,024 x 768 pixels. *2: Shift range is limited during simultaneous horizontal and vertical shifting. *3: Operation range differs depending on the environment

Supplied Accessories

- Power cord
- Wireless remote control
- Batteries for remote control
- Wireless Manager ME 4.0 (CD-ROM)
- Safety wire rope

Optional Accessories

FT-I AF100 Replacement Jamp unit ET-RFF100 Replacement filter unit

ET-PKF100H Ceiling mount bracket for high ceilings Ceiling mount bracket for low ceilings ET-PKF100S



Replacement lamp unit ET-LAF100

Replacement filter unit ET-RFF100





Dimensions unit: mm/inch Pannasanile 432

Notes on use

- The projector uses a high-voltage mercury lamp that contains high internal pressure. This lamp may break, emitting a large sound, or fail to illuminate, due to impact or extended use. The length of time that it takes for the lamp to break or fail to illuminate varies greatly depending on individual lamp characteristics and usage conditions.
- The brightness of the lamp will gradually decrease with use. The projector includes consumable parts. The frequency of replacement for the lamp and other consumable parts will increase if the projector is subjected to extended, continuous use. For details, please consult a service representative.

Projection Distance (4:3)

10,000.011 2101.000 (110)			
Project size	Projection distance (L)		Height from the edge of screen
(diagonal)	Min (wide)	Max (telephoto)	to centre of lens (H)
0.84 m / 33°	- / -	1.9 m / 6.4	0 - 0.25 m / 0 - 0.8°
1.02 m / 40°	1.2 m / 3.8°	2.4 m / 7.8°	0 - 0.30 m / 0 - 1.0°
1.52 m / 60°	1.8 m / 5.8°	3.6 m / 11.7	0 - 0.46 m / 0 - 1.5°
2.03 m / 80°	2.4 m / 7.8	4.8 m / 15.7	0 - 0.61 m / 0 - 2.0°
2.54 m / 100°	3.0 m / 9.8°	6.0 m / 19.7°	0 - 0.76 m / 0 - 2.5°
3.05 m / 120°	3.6 m / 11.8°	7.2 m / 23.7°	0 - 0.91 m / 0 - 3.0°
3.81 m / 150°	4.5 m / 14.8°	9.0 m / 29.6°	0 - 1.14 m / 0 - 3.7
5.08 m / 200°	6.0 m / 19.8°	12.1 m / 39.6°	0 - 1.52 m / 0 - 5.0°
7.62 m / 300°	9.1 m / 29.8°	18.1 m / 59.5°	0 - 2.29 m / 0 - 7.5°

To use network functions, a PC is required that meets the conditions given below:

0S Microsoft® Windows® 2000 Professional, Windows® XP Professional,

Windows® XP Home Edition, Windows® Vista™

NOTE: Some functions are not available with Windows® Vista™

Internet Explorer 6.0 or later, or Netscape Communicator 7.0 or later Intel® Pentium® III or higher, or other compatible processor (1 GHz or Web browser CPU:

higher is recommended). 256 MB or more Memory: Free hard disk space: 60 MB or more CD-ROM drive or DVD drive CD-ROM drive:

Wireless LAN: IEEE 802.11b/g compatible (built-in wireless LAN system or external IEEE 802.11b/g LAN card must be installed and running normally.)

NOTE: Some IEEE 802.11g/b wireless LAN may not allow connection to the projector.

Wired LAN connector: NOTE: Use Category 5e (or higher) cables for 1000BASE-T connection.

Visit the Projectors Global Web Site shown below for the latest information.

anasonic

Projectors Global Web Site

http://panasonic.co.jp/pavc/global/projector







Weights and dimensions shown are approximate. Specifications are subject to change without notice. Product availability differs depending on region and country. This product may be subject to export control regulations. UHM is a trademark of Matsushita Electric Industrial Co., Ltd. Intel and Pentium are registered trademarks of Intel Corporation. Windows is either a registered trademark or trademark of Microsoft Corporation in the United States and/or other countries. All other trademarks are the property of their respective trademark owners. Projection images simulated.