

GRAHAM BLYTH

from Soundcraft's highly successful MH Series consoles.



SOUNDCRAFT

HARMAN INTERNATIONAL INDUSTRIES LTD., CRANBORNE HOUSE, CRANBORNE ROAD POTTERS BAR, HERTS, EN6 3JN, UK T: +44 (0)1707 665000

E: info@soundcraft.com

SOUNDCRAFT USA

NORTHRIDGE, CA 91329, USA F: +1-818-920-3208

www.soundcraft.com

Soundcraft reserves the right to improve or otherwise alter any information supplied in this document or any other documentatio supplied hereafter. E&OE 07/06
This equipment complies with the EMC Directive 89/336/EEC



TYPICAL SPECIFICATIONS

Frequency Response	Mic/Line Input to any output, 20Hz - 20kHz	<1dB
THD + N	Mic sens30dBu, +20dBu at all outputs @1kHz	<0.006%
Noise	Measured RMS, 22Hz to 22kHz Bandwidth	
	Mic E.I.N. @ unity gain,150 Ω source impedance	128dBu
	Mix Output, 40 inputs routed to mix	<-82dBu
	Group & Centre Outputs	<-83dBu
	Aux Outputs (GB2 Groups only)	<-80dBu
	Matrix Outputs	<-89dBu
Crosstalk	Input Channel Mute	<-97dB
(@1kHz, typical)	Input Fader cut-off	<-95dB
	Pan isolation	<-75dB
	Mix route isolation	<-97dB
	Group route isolation	<-97dB
	Adjacent channel crosstalk	<-99dB
	Group to Mix	<-84dB
	Aux Send pots offness (typical)	<-84dB
	Matrix Send pots offness (typical)	<<-84dB
CMRR	Typical @ 1kHz	80dB
Input & Output	Mono & Stereo Mic Inputs	+15dBu
Max Levels	Mono & Stereo Line Inputs	+30dBu
	Stereo Returns & Insert Returns	+20dBu
	Any output	+20dBu
	Nominal Operating Level	
	Headphone Power	2 x 250mW into 200 Ω
Input & Output	Mic Inputs	2kΩ
Impedances	Line Inputs and Stereo Returns	10kΩ
	Input channels Insert Return 5k Ω v	vith EQ in, otherwise $3k\Omega$
	Mix, Group, Aux, Matrix & Direct outputs	
	Insert sends	75Ω
	Recommended Headphone Impedance	100 - 600Ω
High pass filter (Mono	input)	.100Hz, 18dB per octave
EQ (Mono input)	HF	15dB, 2nd order shelving
	Hi-Mid550Hz	
	Lo-Mid80Hz	
	LF 80Hz, +/-	
Metering	Input channels (GB4/GB8) Single tri-colour	4-segment LED bargraph
	Outputs (GB4)	
	Outputs (GB8) 11 tri-colour 12	
		with 3 VU meters (L/R/C)
	Outputs (GB2)	
		ates monitor source level)
	AC mains supply (internal PSU) 85V-270V AC,	
Power consumption	AC mains supply (internal PSU) 85V-270V AC,	
Power consumption		
Power consumption	AC mains supply (internal PSU) 85V-270V AC, 50/60Hz universal input Power consumption	Less than 150W
Power consumption Operating conditions	50/60Hz universal input	

Note:These figures are typical of performance in a normal electromagnetic environment and are often exceeded. Performance may be degraded in severe conditions. All measurements refer to electronically balanced inputs and outputs.



THE FULLY PROFESSIONAL LIVE SOUND CONSOLE YOU THOUGHT YOU COULDN'T AFFORD





Drawing on 30 years of Soundcraft experience, GB Series consoles set new standards in professional live sound mixing on a budget. The GB8 (8-bus) console is packed with the features you need to create a memorable FOH and monitor mix, combining totally re-engineered circuit topology with our ground-breaking GB30 mic preamp and EQ designs to deliver a sonic performance rivalling many high-price, highend consoles.

The GB8 has plenty of bus power for sophisticated mixing applications. All eight Aux master controls can be swapped with eight Groups, and all Auxes are pre/post switchable globally per Aux bus from the Master Section. In addition to the eight Groups, the GB8 has L/C/R and eight Aux busses. Four mute groups provide quick and easy muting of groups of channels, ideal for scene changes or where groups of instruments need to be silenced. And the output matrix is fixed installations and on the road.

require specifically tailored mixes,

enabling the operator to create sub-mixes of the Group, L-R mix and C (mono) busses. Unlike other mixers in their class, GB Series consoles are built to last with a rigid steel chassis, high quality vertically mounted fibreglass PCB channel strips and individually nutted potentiometers ensuring reliability in both

the way that live sound engineers work, you'll find an intuitive control surface and a conveniently angled rear connector panel, so you can do all your patching without ever leaving the

mix position.

And because Soundcraft understands

GB8 FEATURES:

- · 16, 24, 32, 40 and 48 channel frame sizes
- · 19 busses

 - 4 stereo returns
 - · 8 Aux sends (all are pre/post
 - · 8 sub groups (SWAP with all 8 Auxes)
 - 11x4 output matrix
- · Record output with limiter
- · Alternate stereo output with limiter
- · 1kHz oscillator
- · Meterpod with 3 high definition LED VU meters (L/C/R)

- · Internal jumpers switch pre-fade Aux sends to pre-EQ
- GB30 mic preamp and precision
- · Talkback facility
- · 100mm faders
- · Switchable 48V phantom powering on every
- · 18dB/octave high pass filter
- · 4 mute groups
- · 12-segment LED metering



With dual-mode topology derived from Soundcraft's acclaimed MH Series, the GB8 and GB4 consoles provide ideal live sound mixing solutions for medium-sized venues including clubs, theatres and houses of worship. With a single button press on the GB4 (4-bus), any of the first four Aux master controls can be swapped with the respectively numbered Group fader, providing the flexibility to work at FOH, Monitors, or perform both duties simultaneously.

The GB4 has L/C/R and eight Aux busses in addition to its four groups and, like the GB8, there are four mute groups and an output matrix for creating zoned mixes.

Like all GB series mixers, the GB4 uses GB30 mic preamps which use local linearisation techniques rather than global feedback to deliver an extremely open frequency response and excellent phase linearity. The GB30 EQ borrows the innovative designs developed for the Soundcraft MH4 console, providing GB users with the benefits

of genuine high-end equalisation. And thanks to a meticulous 'ground-up' approach to circuit and mechanical design, the GB Series exhibits class-leading noise performance and channel isolation figures.

When it comes to recording a performance, the GB4 & GB8 are similarly well equipped with pre-/post-fader switchable direct outputs on every channel and a high-quality limiter on dedicated record outputs fed from the L-R mix bus.

GB4 FEATURES:

- · 12, 16, 24, 32 and 40 channel frame sizes
- · 15 busses
- · 2 full feature stereo channels
- · 2 stereo returns
- · 8 Aux sends (4 are pre/post switchable)
- · 4 sub groups (SWAP with Auxes 1-4)
- · 7x4 output matrix
- · Record output with limiter
- GB30 mic preamp and precision equalisation circuitry
- · Direct outputs on every channel
- ·Talkback facili

- · 100mm faders
- · Switchable 48V phantom powering on every channel
- · 18dB/octave high pass filter
- · 4 mute groups
- · 12-segment LED metering



Dedicated record outputs with a high-quality limiter are fed from the L-R mix bus.

SMALLER SCALE MIXING, WITHOUT THE COMPROMISES





Available in 16, 24 and 32 channel configurations, the GB2 is designed for installed sound and A/V applications that don't require all the sophisticated functionality of the GB4 and GB8. However the GB2 is a genuine GB Series console in every respect, with sound quality assured by GB30 Mic Pre and Equaliser designs, and reliability by the same rugged build quality that has made the GB4 and GB8 so dependable in demanding professional applications.

Along with six Aux busses and an integral 6 x 2 matrix, four subgroups are provided as two stereo pairs, with a unique facility for adjusting the width of the stereo signal across the stereo mix. The channel pan settings are retained on the group outputs, while the degree of stereo separation to the mix bus is independently adjustable from full stereo through to mono.

The GB2 also features two stereo input channels, with separate mic and line inputs. In normal use, the mic inputs are routed to

a stereo return to the mix bus. Selecting the line input to the local channel overrides the mic inputs.


GB2 FEATURES:

- · 16, 24, 32 channel frame sizes
- · 12 busses
- · 2 full feature stereo channe
- · 2 stereo returns (on stereo channels)
- · 6 Aux sends
- · 4 sub groups (paired)
- · 6x2 output matrix
- GB30 mic preamp and precision equalisation circuitry
- · Direct outputs on every channel
- ·Talkback facilit
- · 100mm faders

- · Switchable 48V phantom powering on every
- · 100Hz high pass filter
- · 12-segment LED metering
- · Record output

Line inputs on the stereo channels can also act as a stereo return.









MONO INPUT MODULE

Mic Input

A balanced XLR connector accepts balanced or unbalanced mic signals.

A balanced 1/4" jack accepts balanced or unbalanced line level sources, such as keyboards.

+48V Phantom Power

Phantom power is individually switchable on every channel, with front panel LED indication of status.

Phase Reverse

Phase reverse is individually switchable on every channel.

Precision, low noise mic preamps deliver continuously variable gain between 5dB and 60dB. A Peak LED indicates internal signal levels in

High Pass Filter

A steep 18dB per Octave High Pass Filter is included straight after the preamp to reduce low frequency rumble on stage and clean up vocal

A pre-fade, pre-EQ (but post-HPF) insert point is provided for patching in Limiters, Graphic Equalisers or other signal processors. It may also be used for recording.

Direct Output

A direct output is also available on every mono channel with individual pre/post fader switching situated on the rear panel. This allows the direct outputs to be equally useful for effects send applications or multitrack tape feeds.

EO Section

GB Series consoles incorporate the GB30 4-band equaliser section based on that used in the high-end MH Series. Both the HF and LF shelving sections have steeper slopes than usual which substantially reduces mid frequency harshness in the HF band and muddiness in the LE This increase in "cleanliness" of response is further enhanced by an element of undershoot and overshoot in the boost/cut response. It has two swept mid frequencies carefully selected for optimum control during live performances. All bands provide 15dB of cut or boost. The Low frequency equaliser response shelves at 80Hz. The swept Lo Mid control operates between 80Hz and 1 9kHz. The swent Hi Mid control operates at frequencies between 550Hz and 13kHz. The fixed High frequency equaliser response shelves at 13kHz.

The EQ section can be bypassed using the EQ switch, allowing comparison of treated and untreated sounds without having to reset controls.

Auxiliary Sends

The GB4 has 8 flexible Auxiliary sends which allow the choice of either monitor or effects orientated mixes. Auxes 1-4 are pre-fader and, in normal operation, are routed to the rotary Aux masters 1-4. In SWAP mode, they are routed to Group faders 1-4 and Group meters 1-4, ideal for monitor mixing applications. Auxes 5 to 8 are pre/post switchable globally assigned selectable per Aux bus from the Master Section.

The GB8's 8 Auxiliary sends (Fig. 1) are globally selectable per Aux bus between pre/post fade. The Auxes are routed to rotary Aux masters, which all feature SWAP mode.

The GB2's 6 Auxiliary sends (Fig. 3) are pre fade (1 & 2), pre/post selectable (3 & 4) and post fade (5 & 6).

Level Control and Routing

On the GB4, the signal on each fader can be routed to the L-R mix (via the Pan control), the C (mono) bus and Groups 1&2 and 3&4. On the GB8, the signal can additionally be routed to Groups 5&6 and 7&8 (Fig. 2). On the GB2, the signal can be routed to the L-R mix, and Groups 1&2 and 3&4 (Fig. 4).

Turning the pan control full left or right enables odd or even groups or the left or right Mix bus to be accessed individually.

Each channel can be soloed pre-fader, post-EQ to check levels. PFL status is indicated via a front panel LFD.

100mm Fader

Professional grade, 100mm faders provide accurate, consistent control of audio levels and have superb cut-off performance.

Metering

A 4-segment LED display on each GB4/8 fader strip provides an instant reference for the signal level on that channel. The GB2 features peak and signal leds.

STEREO INPLIT MODILLE

The stereo inputs (2 on the GB2/4, 4 on the GB8) allow connection of stereo sources, or use as sophisticated effects returns. GB8 has four stereo inputs. The stereo input channels share all features with the mono input channels, with the exception of the following:

Connections


Each channel is equipped with both balanced lack and XLR pairs. The left or right input can be selected, if required, as a single, mono source to be routed to both paths. Alternatively both the left and right signals can be mono-summed.

FO Section

The equaliser section provides 15dB of cut or boost at each of 4bands: a HF shelf at 13kHz: Hi-Mid at 2.5kHz: Lo-Mid at 450Hz: and a

GB2 Stereo Return

The stereo inputs on the GB2 can be switched for mic + stereo return.



GROUP SECTION

Group Outputs

Each Group has an impedance-balanced XLR output connector, allowing long cable runs on stage.

Insert Points

Pre-fade insert points are provided on jack connectors, for the connection of Limiters, Graphic Equalisers or other signal processors.

Group Metering

GB4 has four 12-segment peak reading bargraph meters which display Group (or Aux 1-4 in SWAP mode) output levels.

Matrix Assignment

Four rotary controls per Group allow individual assignment to Matrices 1-4.

Matrix Masters

The level at each Matrix output (balanced iack) on the rear panel is controlled by a rotary control, with a button for AFL.

Auxiliary Masters

The level at each Auxiliary output (balanced jack) on the rear panel is controlled by a rotary control with a button for AFL.

Group/Aux SWAP

GB4 has four push buttons which swap the functions of Auxiliary 1-4 master rotary controls and Group master faders. NB: The 12-segment peak reading bargraph meters always display the signal selected to the Group faders, i.e. Groups in normal operation, or Auxes when used in SWAP mode

Routing

The signal on each Group fader can be routed to either the L-R mix (via the Pan control) or to the C (mono) bus.

100mm Group Faders

The Group faders provide 10dB of extra gain above the zero mark, whilst still ensuring smooth operation. Each Group is also equipped with AFL.

MASTER SECTION

Connections

L-R mix and C (mono) bus outputs appear on balanced XLR with jack insert points. The L-R mix is also provided on two pairs of balanced jack outputs and one pair of RCA/phono outputs. A balanced XLR input allows a talkback mic to be connected. Two control room outputs for engineer monitoring are available on impedance balanced 1/4" jacks.

2TRK Inputs

A pair of unbalanced -10dBv phono connectors labelled "2TRK In" allow pre-show music to be replayed. An independent 2 TRK rotary level control is also provided.

Rec/Alt Output

GB4 has a single Rec/Alt section. Outputs are provided on impedance balanced 1/4" jacks and unbalanced -10dBv phono connectors. They provide a post-fade send from the L-R mix. The C (mono) bus may be added and/or the mix can be mono summed. A rotary control governs level and a switchable limiter is provided.

Talkhack Section

Once connected, the engineer's talkback mic can be routed to all Groups and/or Aux 1-2, 3-4, 5-6 & 7-8. A rotary control governs talkback level.

Stereo Returns

GB4 has two stereo returns - provided for use with effects units, or as simple stereo instrument inputs. The rotary controls govern level. Ste Ret 1 and 2 can be routed to Groups 1/2 and 3/4 respectively, or the main L-R mix.

CONTROL ROOM SECTION

The control room section allows the engineer to monitor either the 2-track return, the C (Mono) Bus, or the Mix via the control room outputs or headphones. A headphone jack is provided for use with headphones with impedances of 100 Ohms or greater. Both the control room and 2-track return levels can be altered using the associated controls. It is also possible to replace the Mix output signal with the 2-track return by pressing "2 TRK TO MIX". This allows easy playing of pre-show music at a single button press, without having to make any alterations to the band's settings.

Three 12-segment Peak reading bargraph meters display L-R mix and C (mono) bus output levels when the appropriate control room selection is made. If any input or Auxiliary master is soloed then the PFL/AFL LED illuminates, and the master meters show PFL/AFL levels instead.

Matrix Assignment

Any of the four Group masters, Left, Right and C (mono) buses can be routed to any of the four matrix outputs via individual rotary controls.

100mm Master Faders

Mix and C (Mono) Output levels are controlled by custom-built 100mm long throw faders. The Mix outputs may be routed to the C (Mono) bus should only a mono PA be required, or an induction loop

PSU Indicators

A red LED illuminates if the console is powered up, showing the status of the +/-17v voltage rails.

Integral Power Supply

The console is fitted with a high-efficiency SMPS design (Switched Mode Power Supply) unit that makes for cooler operation and lighter weight. The PSU is capable of accepting a wide range of AC input voltages without any internal or external switch changes. An external DPS-3 power supply may be connected for redundancy operation.







THE GB8 OUTPUTS & MASTER SECTION HAVE THE SAME FEATURES AS THE GB4. PLUS THE FOLLOWING PERFORMANCE ENHANCEMENTS.

GROUP SECTION

Group Metering

GB8 has 8 12-segment peak reading bargraph meters which display Group (or Aux 1-8 in SWAP mode) output levels.

Group/Aux SWAP

GB8 has eight push buttons which swap the functions of Auxiliary 1-8 master rotary controls and Group master faders. NB: The 12-segment peak reading bargraph meters always display the signal selected to the Group faders, i.e. Groups in normal operation, or Auxes when used in

MASTER SECTION

Rec/Alt Output

GB8 features separate Record and Alternate output sections, Outputs are provided on impedance balanced 1/4" jacks and unbalanced -10dBv phono connectors. They provide a post-fade send from the L-R mix. The C (mono) bus may be added and/or the mix can be mono summed. A rotary control governs level and a switchable limiter is provided.

Talkback Section

GB8 additionally features a 1kHz oscillator with identical routing to the

Stereo Returns

GB8 has four stereo returns - provided for use with effects units, or as simple stereo instrument inputs. The rotary controls govern level. Ste Ret 1, 2, 3 and 4 can be routed to Groups 1/2, 3/4, 5/6 and 7/8 respectively, or the main L-R mix.

TRUE VU METERS

GB8 boasts 3 true VU ballistic (ANSI C16.5) LED meters, which display the left, right and C (Mono) outputs. The correct classic VU response is achieved by using 2nd order rectifier filters, not something you see every day!

GROUP SECTION

Group Outputs

Each Group has an impedance-balanced XLR output connector, allowing long cable runs on stage.

Insert Points

Pre-fade insert points are provided on jack connectors, for the connection of Limiters, Graphic Equalisers or other signal processors.

Group Metering

Selectable 12-segment peak reading bargraph

Matrix Assignment

One rotary control per Group allows individual assignment to Matrices 1-2.

Matrix Masters

The level at each Matrix output (XLR) on the rear panel is controlled by a rotary control, with buttons for AFL and Mute.

Auxiliary Masters

The level at each Auxiliary output (XLRs 1-4, balanced jacks 5-6) on the rear panel is controlled by a rotary control with a button for AFL.

The signal on each Group fader can be routed to the I-R mix

Stereo Width

The channel pan settings are retained on the group outputs, while the degree of stereo separation to the mix bus is independently adjustable on rotary controls from full stereo through to mono.

100mm Group Faders

The Group faders provide 10dB of extra gain above the zero mark, whilst still ensuring smooth

MASTER SECTION

Connections

L-R Mix and a mono sum output appear on balanced XLR with jack insert points on the L-R outputs. A balanced XLR input allows a talkback mic to be connected. Two control room outputs for engineer monitoring are available on impedance balanced 1/4" jacks. L and R signals may be fed to each of the 2 matrix busses.

2TRK Inputs

A pair of unbalanced -10dBv phono connectors labelled "2TRK In" allow pre-show music to be replayed. An independent 2 TRK rotary level control is also provided.

Recording outputs are provided on -10dBv phono connectors. They provide a post-fade send from the

Talkback Section

Once connected, the engineer's talkback mic can be routed to all Groups and/or Auxes. A rotary control governs talkback level.

Stereo Returns

Stereo returns are accommodated via the stereo inputs. These can be switched for simultaneous mic/stereo return use, or for line inputs (see inputs).

CONTROL ROOM SECTION

The control room section allows the engineer to monitor either the 2-track return, Groups 1&2 and 3&4, or the Mix via the control room outputs or headphones. A headphone jack is provided for use with headphones with impedances of 100 Ohms or greater. Both the control room and 2-track return levels can be altered using the associated controls. It is also possible to replace the Mix output signal with the 2-track return by pressing "2 TRK TO MIX". This allows easy playing of pre-show music at a single button press, without having to make any alterations to the band's settings.

Metering

12-segment Peak reading bargraph meters can be selected to display 2-track return, Groups 1&2 and 3&4, or the Mix when the appropriate control room selection is made. If any input or Auxiliary master is soloed then the PFL/AFL LED illuminates, and the master meters show PFL/AFL levels

100mm Master Faders

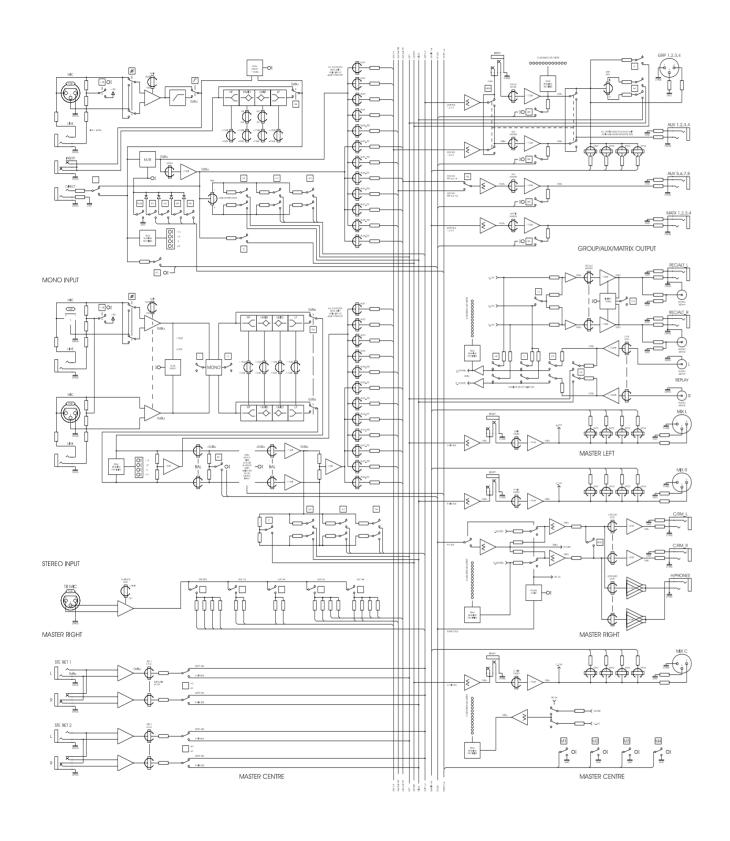
Output levels are controlled by a 100mm long throw mix fader. The Mix outputs may be routed to the C (Mono) bus should only a mono PA be required, or an induction loop need to be fed.

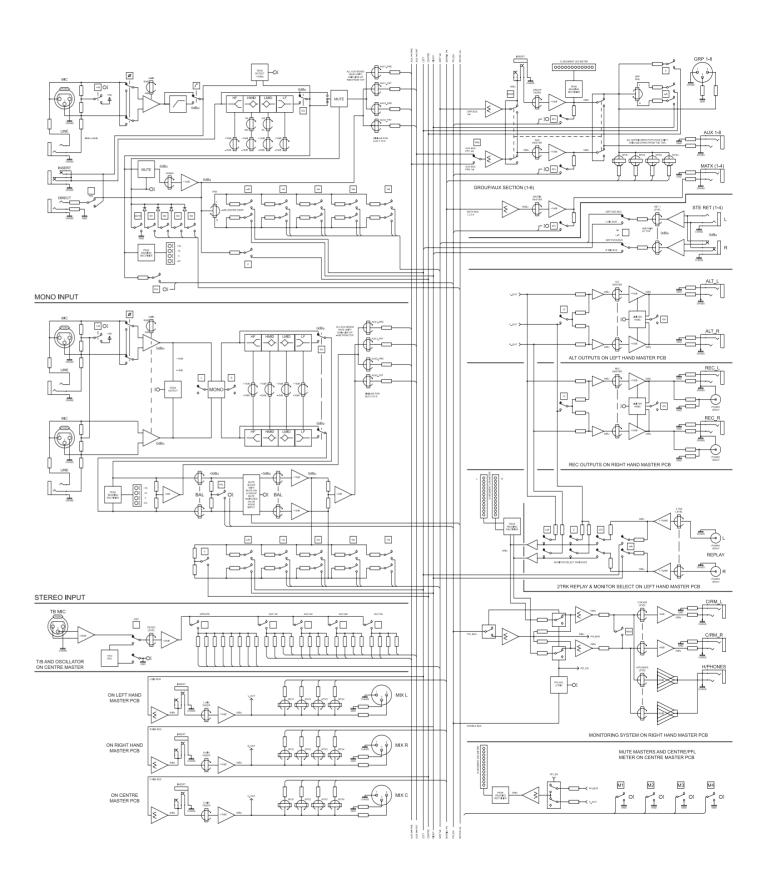
Integral Power Supply

The console is fitted with a high-efficiency SMPS design (Switched Mode Power Supply) unit that makes for cooler operation and lighter weight. The PSU is capable of accepting a wide range of AC input voltages without any internal or external switch changes. An external DPS-3 power supply may be connected for redundancy operation.



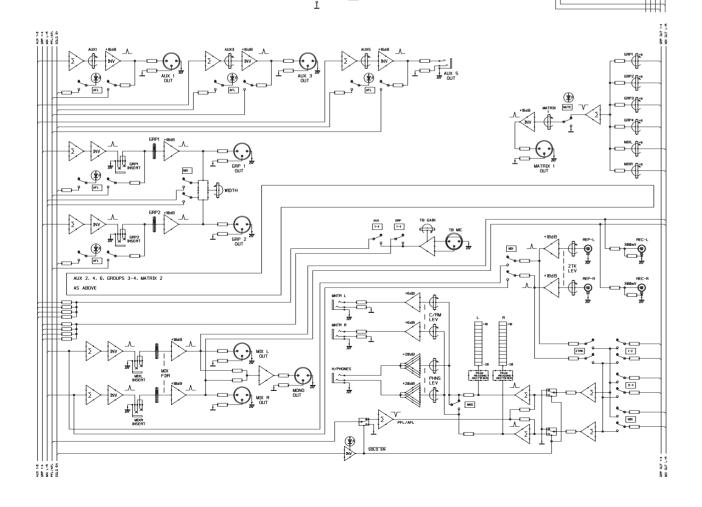








MONO INPUT STEREO INPUT STER



TOP PANEL, CONNECTORS, DIMS & WEIGHTS

OVERHEAD VIEW



NR: GR8 32 channel model shown, GR4 and GR2 Channel and Outputs & Master section differences are highlighted in the preceding pages

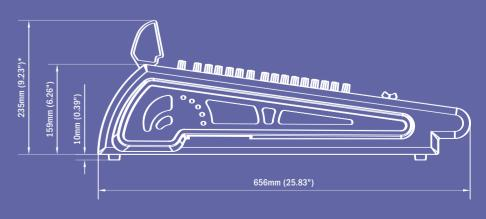


NB: GB8 32 channel model shown.

GB8

DIMENSIONS & WEIGHTS

Frame Size Width Weight 16 Ch 984mm (38.74") 25kg (55.1lbs) 24 Ch 1208mm (47.56") 30kg (66.1lbs) 32 Ch 1442mm (56.77") 35kg (77.2lbs) 40 Ch 1666mm (65.59") 40kg (88.2lbs) 48 Ch 1889mm (74.37") 45kg (99.2lbs) GB4 Frame Size Width Weight 12 Ch 730mm (28.73") 20kg (44.1lbs) 16 Ch 842mm (33.13") 22kg (48.5lbs) 24 Ch 1065mm (41.93") 27kg (59.5lbs) 32 Ch 1300mm (51.17") 32kg (70.5lbs) 40 Ch 1523mm (59.96") 37kg (81.6lbs) GB2 Frame Size Width Weight 16 Ch 790mm (31.10") 22kg (48.5lbs) 24 Ch 1013mm (39.88") 25kg (55.1lbs) 32 Ch 1247mm (49.09") 30kg (66.1lbs)



*NB The Meterpod is only available on the GB8